



CONTROL

6-7	Rope Holding Comparison Ch
8	PXR Cam Cleat
10	XAS Powerclutch
12	XTS Powerclutch
13	XCS Powerclutch
15	XTX Powerclutch
16	XTR Powerclutch
17	ZR Jammer
18	XX Series - XXA , XXB & XXC Powerclutch
20	ZXB Jammer
21	ZS Alloy Powerjammer
22	ZS Carbon Powerjammer
23	ZS-RLB Remote Release
	ZS Open Powerjammer
	PD Carbon Padeyes
24	TSR Fully Customisable Organiser
26	TSR Organiser
27	TSR Low Organiser
28	TWR Sheave Range
	TWF Winchfeeder
29	T25 Organiser
	BE10 Multiple Bullseye
30	T38, T50 & TC50 Organisers
33	EAC Carbon Tiller Extension
34	EA & EJ Tiller Extension
36	EJB Tiller Extension
37	WL Line Leads
	BE Bullseye
38	BRS Spinnaker Block
	SUA Mini Jammer
39	RF Sail Feeder

PROTECT

		1.1.1.1.0	
Rope Holding Comparison Chart	52	Lifejacket Comparison Cha	rt
XR Cam Cleat	54	Deckvest 6D	
(AS Powerclutch	58	Deckvest VITO	
TS Powerclutch	59	Harness Release System	
CS Powerclutch	61	Deckvest LITE	
TX Powerclutch	61	Deckvest LITE+	
TR Powerclutch	63	Deckvest LITE	
R Jammer	65	FIDO	NEW
XX Series - XXA , XXB & XXC	67	Deckvest NEMO & NEMO+	NEW
XB Jammer	70	Deckvest CENTO	
S Alloy Powerjammer	73	ALTO Belt Pack	
	76	ALTO Throw Holder	
S Carbon Powerjammer	77	Waterproof Pack Range	NEV
S-RLB Remote Release	79	Essentials Pack Range	
S Open Powerjammer	80	EXPLORER Pack Range	NEV
D Carbon Padeyes	82	VENTURE Pack Range	NEV
SR Fully Customisable Organiser	85	WING & FOIL PFD	
SR Organiser	86	AIS MOB1 Beacon	
SR Low Organiser		PLB3	
WR Sheave Range	87	Lume-On™	
WF Winchfeeder		Pylon™	
25 Organiser	88	Performance Kneepads	
E10 Multiple Bullseye	89	Performance Safety Lines	
38, T50 & TC50 Organisers	91	Deck Pro	
AC Carbon Tiller Extension	92	Mast Pro	
A & EJ Tiller Extension	96	USCG/TC Approved Range	
JB Tiller Extension	106	Pro-Tech	
VL Line Leads	108	DURO SOLAS	
BE Bullseve	110	DURO SOLAS+	NEW
a Duiseve			

122 Load-Sense

124 Rig-Sense

CONTROL SUPPORT

SENSE

40 Upgrades & Spares

42 Weights & Fasteners

45 Dimensions

PROTECT SUPPORT

116 Upgrades & Spares

118 Lifejacket Inflation Systems

119 PROTECT Size Guides & Weights

SENSE SUPPORT

122 SENSE: See online resources www.spinlock.co.uk/sense

MARKETING

128 Marketing Materials Menu

130 PROTECT Retail Displays

130 CONTROL & PROTECT Displays & Retail Shelves

134 Media Portal

136 Spinlock Training Programme

ATCU Throttle Control



112 DURO 114 DURO+

> Being B-Corp means adhering to the highest standards of social and environmental performance, transparency and accountability. We take a more rigorous approach to business decisions by focusing on people and the planet, in addition to profit.

NEW

NEW

Certified B Corporations are leaders of a global movement of people using business as a force for good and redefine success in business. By voluntarily meeting higher standards of transparency, accountability, and performance, Certified B Corps are distinguishing themselves in a cluttered marketplace by offering a positive vision of a better way to do business.

spinlock BE ADVENTURE-PROOF



ROPE HOLDING COMPARISON CHART

CLEATS - HANDLE RELEASE

PRODUCT	MODEL	LINE DIA	SWL AT MAX LINE DIAMETER	MULTIPLES AVAILABLE	COLOUR	CERAMIC COATED PARTS	SIDE- MOUNT VERSION	LOCK OPEN VERSION	REMOTE OP	WEIGHT (STANDARD MODEL EXC FASTENERS)	FASTENERS	FASTENER HEAD TYPE	SUPPLIED
PXR	PXR0206	2-6mm (3/32-1/4")	140kg (308lbs)	-	•	-	-	-	-	43g (1.5oz)	2 x M4 (5/32")	CSK Head	-
	PXR0810	8-10mm (5/16-3/8")	200kg (440lbs)	-	•	-	-	-	-	84g (2.9oz)	2 x M5 (3/16")	CSK Head	-
	PXR0206/SW	2-6mm (3/32-1/4")	140kg (308lbs)	-	•	-	-	-	-	77g (2.7oz)	3 x M5 (3/16")	CSK Head	-
	PXR0810/SW	8-10mm (5/16-3/8")	200kg (440lbs)	-	•	-	-	-	-	124g (4.3oz)	3 x M5 (3/16")	CSK Head	-
	PXR0206/VP	2-6mm (3/32-1/4")	140kg (308lbs)	-	•	-	-	-	-	97g (3.4oz)	Bracket mount	Pan Head or Rivet	-
	PXR0206/T	2-6mm (3/32-1/4")	140kg (308lbs)	-	•	-	-	-	-	53g (1.9oz)	2 x M4 (5/32")	CSK Head	-
	PXR0810/T	8-10mm (5/16-3/8")	200kg (440lbs)	-	•	-	-	-	-	101g (3.5oz)	2 x M5 (3/16")	CSK Head	-


CLUTCHES - HANDLE RELEASE

PRODUCT	MODEL	LINE DIA	SWL AT MAX LINE DIAMETER	MULTIPLES AVAILABLE	COLOUR	CERAMIC COATED PARTS	SIDE- MOUNT VERSION	LOCK OPEN VERSION	REMOTE OP	WEIGHT (STANDARD MODEL EXC FASTENERS)	FASTENERS	FASTENER HEAD TYPE	SUPPLIED
XAS	XAS0408/1	4-8mm (5/32-5/16")	450kg (990lbs)	✓	•	-	✓		-	270g (9.5oz)	2 x M6 (1/4")	CSK Head	-
	XAS0408/2	4-8mm (5/32-5/16")	450kg (990lbs)	✓	•	-	-	-	-	480g (16.9oz)	4 x M6 (1/4")	CSK Head	-
	XAS0408/3	4-8mm (5/32-5/16")	450kg (990lbs)	✓	•	-	-	-	-	680g (23.8oz)	6 x M6 (1/4")	CSK Head	-
	XAS0612/1	6-12mm (5/32-1/2")	575kg (1270lbs)	✓	•	-	✓	-	-	270g (9.5oz)	2 x M6 (1/4")	CSK Head	-
	XAS0612/2	6-12mm (5/32-1/2")	575kg (1270lbs)	✓	•	-	-	-	-	500g (17.5oz)	4 x M6 (1/4")	CSK Head	-
	XAS0612/3	6-12mm (5/32-1/2")	575kg (1270lbs)	✓	•	-	-	-	-	680g (23.8oz)	6 x M6 (1/4")	CSK Head	-
XTS	XTS0610/1	6-10mm (1/4-3/8")	700kg (1543lbs)	✓	•	✓	✓	✓	-	545g (19.1oz)	2 x M8 (5/16")	CSK Head	-
	XTS0610/2	6-10mm (1/4-3/8")	700kg (1543lbs)	✓	•	✓	-	✓	-	1030g (36.33 oz)	4 x M8 (5/16")	CSK Head	-
	XTS0610/3	6-10mm (1/4-3/8")	700kg (1543lbs)	✓	•	✓	-	✓	-	1500g 952.90oz)	6x M8 (5/16")	CSK Head	-
	XTS0814/1	8-14mm (5/16-9/16")	1000kg (2200lbs)	✓	•	✓	✓	✓	-	545g (19.1oz)	2 x M8 (5/16")	CSK Head	-
	XTS0814/2	8-14mm (5/16-9/16")	1000kg (2200lbs)	✓	•	✓	-	✓	-	1030g (36.33 oz)	4 x M8 (5/16")	CSK Head	-
	XTS0814/3	8-14mm (5/16-9/16")	1000kg (2200lbs)	✓	•	✓	-	✓	-	1500g 952.90oz)	6 x M8 (5/16")	CSK Head	-
xcs	XCS0610/1	6-10mm (1/4-3/8")	700kg (1543lbs)	✓	0	✓	✓	✓	-	630g (22.1oz)	2 x M8 (5/16")	CSK Head	-
	XCS0610/2	6-10mm (1/4-3/8")	700kg (1543lbs)	✓	\bigcirc	✓	-	✓	-	1120g (39.5oz)	4 x M8 (5/16")	CSK Head	-
	XCS0610/3	6-10mm (1/4-3/8")	700kg (1543lbs)	✓	0	✓	-	✓	-	1600g (56.4oz)	6 x M8 (5/16")	CSK Head	-
	XCS0814/1	8-14mm (5/16-9/16")	1200kg (2640lbs)	✓	\bigcirc	✓	✓	✓	-	630g (22.1oz)	2 x M8 (5/16")	CSK Head	-
	XCS0814/2	8-14mm (5/16-9/16")	1200kg (2640lbs)	✓	\bigcirc	✓	-	✓	-	1120g (39.5oz)	4 x M8 (5/16")	CSK Head	-
	XCS0814/3	8-14mm (5/16-9/16")	1200kg (2640lbs)	✓	0	✓	-	✓	-	1600g (56.4oz)	6 x M8 (5/16")	CSK Head	-
XTR	XTR0812	8-12mm (5/6-1/2")	1000kg (2200lbs)	-	0	-	✓	-	-	340g (12.0oz)	2 x M8 (5/16")	HEX or CSK	-
	XTR0812/H	8-12mm (5/6-1/2")	1000kg (2200lbs)	-	0	-	✓	-	-	365g (12.5oz)	3 x M6	POSI PAN	✓
XTX	XTX08	8mm	800kg (1764lbs)	-	0	-	-	-	✓	360g (12.07oz)	2 x M8 (5/16")	HEX or CSK	-
	XTX09	9mm	900kg (1984lbs)	-	0	-	-	-	✓	360g (12.07oz)	2 x M8(5/16")	HEX or CSK	-
	XTX10	10mm	1000kg (2205lbs)	-	0	-	-		✓	365g (12.85oz)	2 x M8(5/16")	HEX or CSK	-
	XTX11	11mm	1100kg (2425lbs)	-	0	-	-	-	✓	365g (12.85oz)	2 x M8(5/16")	HEX or CSK	-
	XTX12	12mm	1200kg (2645lbs)	-	0	-	-		✓	375g (13.22oz)	2 x M8(5/16")	HEX or CSK	-
XXA	XX0812	8-12mm (5/16 -1/2")	1800kg (3970lbs)	-	••	-	✓	✓	✓	1080g (38.1oz)	2 x M8 (5/16°)	HEX, CSK or CAP	✓
XXB	XXB0812	8-12mm (5/16 -1/2")	2350kg (5180lbs)	-	••	✓	✓	✓	✓	1080g (38.1oz)	2 x M8 (5/16")	HEX, CSK or CAP	✓
xxc	XXC0812	8-12mm (5/16 -1/2")	2350kg (5180lbs)	-	••	✓	✓	√	✓	900g (31.7oz)	2 x M8 Titanium	HEX, CSK or CAP	✓

ROPE HOLDING COMPARISON CHART

JAMMERS - WINCH RELEASE

PRODUCT	MODEL	LINE DIA	SWL AT MAX LINE DIAMETER	MULTIPLES AVAILABLE	COLOUR	CERAMIC COATED PARTS	SIDE- MOUNT VERSION	LOCK OPEN VERSION	REMOTE OP	WEIGHT (STANDARD MODEL EXC FASTENERS)	FASTENERS	FASTENER HEAD TYPE	SUPPLIED
ZR	ZR1014	10-14mm (3/8-9/16")	1500kg (3300lbs)	-	•	-	-	-	-	394g (13.9oz)	2 x M8 (5/16")	Button Head	✓
ZXB	ZXB0812	8-12mm (5/16-1/2")	3000kg (6600lbs)	-	••	✓	-	-	✓	675g (23.8oz)	2 x M10	CSK	✓
ZS ALLOY	ZS0810	8-10mm (5/16-3/8")	1500kg (3310lbs)	-	•	✓	✓	-	✓	750g (26.3oz)	3 x M8	Stud	✓
	ZS1214	12-14mm (7/16-9/16")	2200kg (4850lbs)	-	•	✓	✓	-	✓	1190g (41.9oz)	4 x M8	Stud	✓
	ZS1618	16-18mm (5/8-11/16")	4000kg (8820lbs)	-	•	✓	✓	-	✓	2025g (70.9oz)	6 x M10	Stud	✓
ZS CARBON	ZS1014C	10-14mm (3/8-9/16")	4000kg (8820lbs)	-	Ø O	✓	✓	-	✓	1024g (36.1oz)	4 x M10	Stud	✓
	ZS1618C	16-18mm (5/8-11/16")	6000kg (13230lbs)	-	© O	✓	✓		✓	1790g (63.1oz)	6 x M10	Stud	✓
	ZS1824C	18-24mm (11/16-15/16")	8000kg (17640lbs)	-	Ø 0	✓	✓	-	✓	2100g (73.5oz)	10 x M10	Stud	✓
	ZS2632C	26-32mm (1-11/4")	12000kg (26460lbs)	-	© O	✓	✓		✓	5100g (179.9oz)	14 x M10	Stud	✓
ZS OPEN	ZS0810/OPEN	8-10mm (5/16-3/8")	1200kg (2650lbs)	-	•	-	Custom	-	-	918g (32.4oz)	N/A	N/A	N/A
	ZS1014/OPEN	10-14mm (3/8-9/16")	1800kg (3970lbs)	-	•	-	Custom	-	-	1349g (47.6oz)	N/A	N/A	N/A
	ZS1418/OPEN	14-18mm (9/16-11/16")	3200kg (7040lbs)	-	•	-	Custom	-	-	2138g (75.4oz)	N/A	N/A	N/A
	ZS1824/OPEN	18-24mm (11/16-15/16")	5200kg (11440lbs)	-	•	-	Custom			4150g (145.3oz)	N/A	N/A	N/A
	ZS2632/OPEN	26-32mm (1-11/4")	7800kg (17160lbs)	-	•	-	Custom	-	-	6100g (213.5oz)	N/A	N/A	N/A





PXR CAM CLEAT THE EASIEST CLEAT TO RELEASE



Compact cam cleat for easy fast release of high performance controls and mainsheets under load

Lines 2 - 6mm (3/32 - 1/4") Lines 6 - 10mm (5/16 - 3/8")

Loads up to 200kg (440lbs)









FEATURES

Hard anodised alloy cam and base

Ideal for high performance lines

Micro size for small diameters

Three stage release control switch

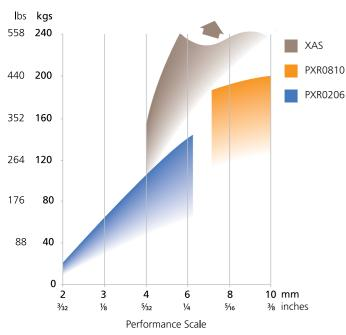
Ideal for single line spinnaker hoist systems

Resists accidental re-cleating

Audible lock

Fast precise control for hand-tensioned lines

ROPE SIZE GUIDE



Model	Line Dia	SWL at max line dia	Break load	Weight
PXR0206	2-6mm (3/32-1/4")	140kg (308lbs)	280kg (616lbs)	43g (1.5oz)
PXR0206/SW	2-6mm (3/32-1/4")	140kg (308lbs)	280kg (616lbs)	77g (2.7oz)
PXR0206/VP	2-6mm (3/32-1/4")	140kg (308lbs)	280kg (616lbs)	97g (3.4oz)
PXR0206/T	2-6mm (3/32-1/4")	140kg (308lbs)	280kg (616lbs)	53g (1.9oz)
PXR0810	6-10mm (⁵ / ₁₆ - ³ / ₈ ")	200kg (440lbs)	400kg (880lbs)	84g (2.9oz)
PXR0810/SW	6-10mm (⁵ / ₁₆ - ³ / ₈ ")	200kg (440lbs)	400kg (880lbs)	124g (4.3oz)
PXR0810/T	6-10mm (⁵ / ₁₆ - ³ / ₈ ")	200kg (440lbs)	400kg (880lbs)	101g (3.5oz)









RETROFIT 'T'

Matched hole centres allow direct replacement of traditional cam cleats with PXR

PXR0206/T - 27mm (1 1/16") hole centres - for upgrading dinghy control line cam cleats

PXR0810/T - 38mm (1 1/2") hole centres - for upgrading main sheet swivel cleats and traveller systems on dinghies, keelboats and yachts. Also cam cleats on downhauls, vang and backstay controls



DECK SWIVEL 'SW'

PXR0206/SW for single cleat control of jib sheets and dinghy vangs

Preferred by dinghy builders for single line spinnaker hoist systems

PXR0810/SW for bigger boat swivel cam cleat control applications

Same footprint as traditional swivel cam cleats



CENTRE PIVOT 'VP'*

Pivoting sheave and cleat - super compact design

Centrally - for feeding control lines out to the sides

Under boom - for outhaul and gnav (reverse vang) controls

At mast base - for catamaran downhauls and vangs

Easily detached

Accepts Harken sheave ref: H415

* Available for PXR0206 only



MAST BRACKET

Mast bracket for PXR0206 and PXR0810

Hard black anodised

Fits mast sections on most dinghies and keelboats up to 24ft PXR-BRACKET



For drill guides, upgrades & spares, weights & measures see page 7, 40-49



The perfect clutch for racing yachts up to 27' and cruising yachts up to

Lines 4 - 12mm (5/32 - 1/2")

Loads up to 575kg (1270lbs)









FEATURES

Superb all round performance

High strength, soft grip ergonomic handle

Modular design: easy to upgrade & maintain

Effortless release

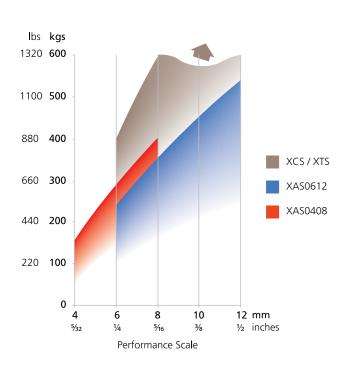
Line-friendly grip profile

Excellent performance across the widest rope range

High performance, small diameter version for 4-8mm lines

Side-mountable on either side with fairing kit XAS-SMNT

ROPE SIZE GUIDE



Model	Line Dia	SWL at max line diameter	Kit form for endless lines
XAS0612/1	6-12mm (1/4-1/2")	575kg (1270lbs)	XAS0612/1M
XAS0612/2	6-12mm (1/4-1/2")	575kg (1270lbs)	XAS0612/2M
XAS0612/3	6-12mm (1/4-1/2")	575kg (1270lbs)	-

Model	Line Dia	SWL at max line diameter
XAS0408/1	4-8mm (5/32-5/16")	450kg (990lbs)
XAS0408/2	4-8mm (5/32-5/16")	450kg (990lbs)
XAS0408/3	4-8mm (5/32-5/16")	450kg (990lbs)



SMALL DIAMETER HIGH LOAD XASO408

Optimised clutching and holding power on small diameter lines

4 - 8mm (5/32" - 5/16"). Strongly recommended for sportsboat and other small boat high performance applications. Check rope size/load graph

Regular size XAS0612 may be converted for small diameters by using base module XAS-BASE0408









CONTINUOUS LINE XAS/M

Solves the problem of threading a continuous furling line

These clutches are supplied as kits with open bullseyes to be assembled directly onto the line

XAS0612/1M, XAS0612/2M, XAS0612/3M

XAS TIPS

Why a broad line size range is essential in your clutch

Lines often need to be switched or replaced, or smaller stronger lines fitted. A bank of clutches should never be specific to any one diameter or type of line

Leading Lines Aft

For best results with your XAS clutch installation, use model T38 deck organisers

SIDE MOUNTING AN XAS

Side mounting is usually the neatest solution for spars, side decks, and coamings and is unique to Spinlock. XAS0612/HS, XAS0612/HP

To install a single XAS on its port or starboard side, simply use the fairing kit XAS-SMNT



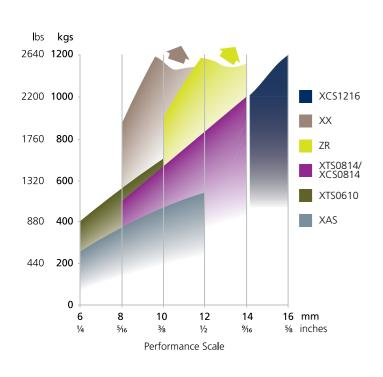


Specified as standard on larger production yachts worldwide and the choice of racing yachts inshore and offshore

Lines 6 - 14mm (1/4 - 9/16")

Loads up to 1000kg (2200lbs)

ROPE SIZE GUIDE







FEATURES

Available in single, double and triple units

Extruded alloy handle with soft end grip

Secure handle locking in open or closed position

Side fairing accessory for side mounting on either side

Two versions offer wide line diameter range

Now available with ceramic coated cam and base for consistent holding of performance lines

Wide range of cam upgrade options

Easy access to fasteners

Handle label set supplied

Model	Line Dia	SWL at max line diameter
XTS0610/1	6-10mm (1/ ₄ -3/ ₈ ")	700kg (1543lbs)
XTS0610/2	6-10mm (¹ / ₄ - ³ / ₈ ")	700kg (1543lbs)
XTS0610/3	6-10mm (1/4-3/8")	700kg (1543lbs)
XTS0610/HP	6-10mm (¹ / ₄ - ³ / ₈ ")	700kg (1543lbs)
XTS0610/HS	6-10mm (1/4-3/8")	700kg (1543lbs)
XTS0814/1	8-14mm (⁵ / ₁₆ - ⁹ / ₁₆ ")	1000kg (2200lbs)
XTS0814/2	8-14mm (⁵ / ₁₆ - ⁹ / ₁₆ ")	1000kg (2200lbs)
XTS0814/3	8-14mm (⁵ / ₁₆ - ⁹ / ₁₆ ")	1000kg (2200lbs)
XTS0814/HP	8-14mm (⁵ / ₁₆ - ⁹ / ₁₆ ")	1000kg (2200lbs)
XTS0814/HS	8-14mm (⁵ / ₁₆ - ⁹ / ₁₆ ")	1000kg (2200lbs)

For ceramic versions add 'C' to end of part code

XTS SPECIAL PURPOSE CLUTCHES

Ceramic CAM and Base versions for consistent holding of modern performance lines. If upgrading to Ceramic it's important this is both CAM and BASE, available separately or as a kit for 0610 or 0814.

Continuous Line version for assembly onto the line for endless line

Small diameter line optimised version XTS0610

Side Mounting versions for spars, side decks and coamings

Lock-Open Cam version. When the lock is engaged the line is able to run freely in both directions until normal clutch function is needed



The XCS offers a range of exceptional quality finishes to match your deck or rig

Lines 6 - 16mm (1/4 - 9/16")

Loads up to 1200kg (2640lbs)

XCS SPECIAL PURPOSE CLUTCHES

Ceramic CAM and Base versions for consistent holding of modern performance lines. If upgrading to Ceramic it's important this is both CAM and BASE, available separately or as a kit for 0610 or 0814

Large Diameter line version XCS1216

Small Diameter line optimised version XCS0610

Continuous Line version for assembly onto the line for endless line systems


Side Mounting versions for spars, side decks and

Lock-Open Cam version. When the lock is engaged, the line is able to run freely in both directions until normal clutch function is needed

Stainless Steel Sided XCS/SS

Mirror polished stainless steel sided versions available in single, double and triple. Popular with classic yachts to match extensive custom on-deck stainless metal work

XCS0814/SS1, XCS0814/SS2, XCS0814/SS3











FEATURES

XCS offers large diameter rope holding in a clutch

Aluminium sides for sustained high load operation

Available in white coated, black anodised or silver polished alloy to match deck, rig or other Spinlock hardware

Mirror polished stainless steel versions also available

Handle label set supplied

Available in single, double and triple units

Extruded alloy handle with soft end grip

Secure handle locking in open or closed position

Side fairing accessory for side mounting on either side

Two versions offer wide line diameter range

Now available with ceramic coated cam and base for consistent holding of performance lines

Wide range of cam upgrade options

Easy access to fasteners





Model	Line Dia	SWL at max line d
XCS0610/1	6-10mm (¹ / ₄ - ³ / ₈ ")	700kg (1543lbs)
XCS0610/2	6-10mm (1/4-3/8")	700kg (1543lbs)
XCS0610/3	6-10mm (1/4-3/8")	700kg (1543lbs)
XCS0814/1	8-14mm (⁵ / ₁₆ - ⁹ / ₁₆ ")	1000 kg (2200lbs)
XCS0814/2	8-14mm (⁵ / ₁₆ - ⁹ / ₁₆ ")	1000 kg (2200lbs)
XCS0814/3	8-14mm (⁵ / ₁₆ - ⁹ / ₁₆ ")	1000 kg (2200lbs)
XCS1216/1	12-16mm (¹ / ₂ - ⁵ / ₈ ")	1200kg (2640lbs)
XCS1216/2	12-16mm (¹ / ₂ - ⁵ / ₈ ")	1200kg (2640lbs)
XCS1216/3	12-16mm (¹ / ₂ - ⁵ / ₈ ")	1200kg (2640lbs)

For ceramic versions add 'C' to end of part code





XTX POWERCLUTCH NEW SOFT GRIP ROPE CLUTCH RANGE



Optimised SOFTGRIP braid technology


Ropes 8 - 12mm (5/16"-1/2")

Loads up to 1200kg (2645lbs)

360g
360g
365g
365g
375g



- 1) Pull release toggle until 'click' to latch open
- 2) Push button to hold load with SOFTGRIP Braid



	White (W)	Amber (A)
	Black (B)	Yellow (Y)
	Blue (L)	

FEATURES

Ultra-lightweight mid-load rope holding

Optimised SOFTGRIP braid with high performance braid anchor technology

Gentle on rope covers - increases the lifecycle of your ropes Neat, retracting toggle for fingertip control of clutching power Controlled and consistent release across full range of loads

Push button clutch activation with lock-open indicator

Fully enclosed body protects against accidental release Small footprint and very low profile with no handle rotation space

Simple, versatile installation – 2 fasteners for deck, bulkhead, rig or tunnel mounting

Remote release capability

Easy set-up, no performance tuning required

On-deck access for cleaning or replacing SOFTGRIP diameter

Model	Colour	Rope Dia.	SWL at max rope dia.
KTX08/A	Amber	8mm (5/16")	800kg (1764lbs)
KTX08/B	Black	8mm (5/16")	800kg (1764lbs)
KTX08/L	Blue	8mm (5/16")	800kg (1764lbs)
W\80XTX	White	8mm (5/16")	800kg (1764lbs)
KTX08/Y	Yellow	8mm (5/16")	800kg (1764lbs)
KTX09/A	Amber	9mm (max 3/8")	900kg (1980kg)
KTX09/B	Black	9mm (max 3/8")	900kg (1980kg)
KTX09/L	Blue	9mm (max 3/8")	900kg(1980kg)
XTX09/W	White	9mm (max 3/8")	900kg (1980kg)
KTX09/Y	Yellow	9mm (max 3/8")	900kg(1980kg)
KTX10/A	Amber	10mm (3/8")	1000kg (2205lbs)
KTX10/B	Black	10mm (3/8")	1000kg (2205lbs)
KTX10/L	Blue	10mm (3/8")	1000kg (2205lbs)
KTX10/W	White	10mm (3/8")	1000kg (2205lbs)
KTX10/Y	Yellow	10mm (3/8")	1000kg (2205lbs)
KTX11/A	Amber	11mm (7/16")	1100kg (2425kg)
KTX11/B	Black	11mm (7/16")	1100kg (2425kg)
KTX11/L	Blue	11mm (7/16")	1100kg (2425kg)
KTX11/W	White	11mm (7/16")	1100kg (2425kg)
KTX11/Y	Yellow	11mm (7/16")	1100kg (2425kg)
KTX12/A	Amber	12mm (1/2")	1200kg (2645lbs)
KTX12/B	Black	12mm (1/2")	1200kg (2645lbs)
XTX12/L	Blue	12mm (1/2")	1200kg (2645lbs)
XTX12/W	White	12mm (1/2")	1200kg (2645lbs)
XTX12/Y	Yellow	12mm (1/2")	1200kg (2645lbs)

The second secon	
XTX-GRIP08	Replacement grip assembly for 8mm line
XTX-GRIP09	Replacement grip assembly for 9mm line
XTX-GRIP10	Replacement grip assembly for 10mm line
XTX-GRIP11	Replacement grip assembly for 11mm line
XTX-GRIP12	Replacement grip assembly for 12mm line



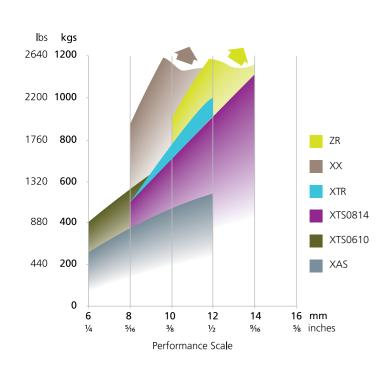
Smooth dual-action, extra grip and release control, on-deck servicing

Lines 8 - 12mm (5/6 - 1/2")

Loads up to 1000kg (2200lbs)

ROPE SIZE GUIDE

16











FEATURES

Superb mid load holding performance

'Reactive Clutching' - line holding is consistent and fast across the full diameter range - release is smooth and progressive

Offers significant rope holding improvement on the latest small diameter rope types

Ultra lightweight alloy/composite construction

Handle lifts to ergonomic position for release

Reactor cam module is easily removed for on-deck cleaning and servicing

Single units only

Side mount versions available

One person installation



Model	Description	Line Dia	SWL at max line dia
XTR Powerclutc	h		
XTR0812/B	Black	8-12mm (⁵ / ₆ - ¹ / ₂ ")	1000kg (2200lbs)
XTR0812/S	Silver	8-12mm (⁵ / ₆ - ¹ / ₂ ")	1000kg (2200lbs)
XTR0812/W	White	8-12mm (⁵ / ₆ - ¹ / ₂ ")	1000kg (2200lbs)
XTR0812/A	Amber	8-12mm (⁵ / ₆ - ¹ / ₂ ")	1000kg (2200lbs)
XTR0812/L	Blue	8-12mm (⁵ / ₆ - ¹ / ₂ ")	1000kg (2200lbs)
XTR0812/Y	Yellow	8-12mm (⁵ / ₆ - ¹ / ₂ ")	1000kg (2200lbs)
XTR Powerclutc	h, Sidemount	(PORT or STBD)	
XTR0812/HB	Black	8-12mm (⁵ / ₆ - ¹ / ₂ ")	1000kg (2200lbs)
XTR0812/HS	Silver	8-12mm (⁵ / ₆ - ¹ / ₂ ")	1000kg (2200lbs)
XTR0812/HW	White	8-12mm (⁵ / ₆ - ¹ / ₂ ")	1000kg (2200lbs)
XTR0812/HA	Amber	8-12mm (5/6-1/2")	1000kg (2200lbs)
XTR0812/HL	Blue	8-12mm (⁵ / ₆ - ¹ / ₂ ")	1000kg (2200lbs)
XTR0812/HY	Yellow	8-12mm (5/6-1/2")	1000kg (2200lbs)

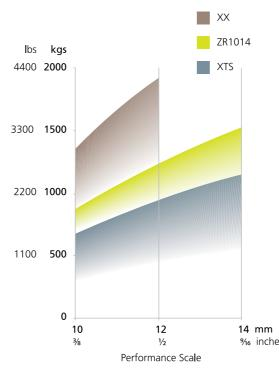


Secure 'hands free' jammer technology for production yachts

Lines 10 - 14mm (3/8 - 9/16")

Loads up to 1500kg (3300lbs)

ROPE SIZE GUIDE











(A) ZR Grip Switch 'on' One way 'Jamming' action: the loaded line cannot be released until primed and the load is taken on the winch

(B) ZR Grip Switch 'off' Primed for winch release: jaws latch open the instant load transfers to the winch

FEATURES

Controlled release action: always safely from the winch

Holds three line sizes 10mm, 12mm and 14mm

Holds 50% more line load than XTS/XTR clutch

ZR Jammer can be primed for release using the GRIP switch

Easy access fastener holes

High tensile fasteners (M8 x 60mm A4-70), nuts and washers supplied

Replaceable jaw cartridge accessed with a single screw

Self-sealing deck fastening

Can be configured for remote use

Footprint matched to XX allows simple upgrade for higher loads or release functionality

Single units only

Model	Line Dia	SWL at max line diameter
ZR1014	10-14mm (³ / ₈ - ⁹ / ₁₆ ")	1500kg (3300lbs)

For drill guides, upgrades & spares, weights & measures see page 7, 40-49

XX SERIES - XXA, XXB & XXC POWERCLUTCH SECURE CLUTCHING FOR HIGH LOADS

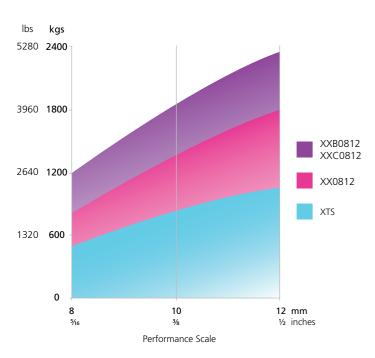


The only secure clutch solution for performance yachts

Lines 8 - 12mm (5/16 -1/2")

XXA Loads up to 1800kg (3970lbs) XXB Loads up to 2350kg (5180lbs) XXC Loads up to 2350kg (5180lbs)

ROPE SIZE GUIDE











FEATURES - XX SERIES

Latest jaw technology for consistent holding of performance ropes

Optimised for high performance 8-12mm (5/16-1/2") line diameters

Smooth controlled release action

One piece jaw set is easy to remove and clean

Access ports for fresh water flushing

Line height optimised for correct lead to winch and side mounting

Holds lines up to a massive 2350kg (5180lbs) working load

Side mount version

Ceramic jaws offer consistent holding of blended ropes and extended jaw life (XXB/XXC)

Internal Torlon roller bearings ensure lasting performance and durability under high loads (XXB/XXC)

Remote operation, handle free option

Lock Open feature allows lines to run through freely with handle closed; for applications such as mainsheets and spinnaker sheets

Allows structural integration and jammer style operation (release using winch)

Black or silver anodised (all models)

Custom finishes available

XX SERIES SECURE CLUTCHING FOR HIGH LOADS

	XXA	XXB	xxc
WEIGHT	1100g	1100g	900g
MAX WORKING LOAD	1800Kg	2350Kg	2350Kg
ANODISED JAWS	✓	-	-
CERAMIC JAWS	-	✓	✓
TORLON ROLLER UPGRADE	-	✓	✓
TITANIUM COMPONENTS	-	-	✓
LIGHTWEIGHT MACHINED HANDLE	-	-	✓
ULTRA LIGHTWEIGHT MACHINED BODY	-	-	✓

OTANDA DD	BLACK ANODISED	XX0812	XXB0812	XXC0812
STANDARD	SILVER ANODISED	XX0812/S	XXB0812/S	XXC0812/S
OIDE MOUNT DODT	BLACK	XX0812/HP	XXB0812/HP	XXC0812/HP
SIDE MOUNT PORT	SILVER	XX0812/HPS	XXB0812/HPS	XXC0812/HPS
SIDE MOUNT STARBOARD	BLACK	XX0812/HS	XXB0812/HS	XXC0812/HS
	SILVER	XX0812/HSS	XXB0812/HSS	XXC0812/HPS
L 0.01/L 0.05/L	BLACK	XX0812/L	XXB0812/L	XXC0812/L
LOCK OPEN	SILVER	XX0812/LS	XXB0812/LS	XXC0812/LS
DEMOTE	BLACK	XX0812/R	XXB0812/R	XXC0812/R
REMOTE	SILVER	XX0812/RS	XXB0812/RS	XXC0812/RS














New Jammer using aerospace technology for super strong construction, with higher performance for lowest weight and deck footprint

Lines 8 - 12mm (5/16 -1/2")

Loads up to 3000kg

Product Weight 675kg

Fasteners MK10 CSK



Black (B)



Silver (S)

FEATURES

ZXB0812 Jammer - Lines 8-12mm and loads up to 3000kgs

Lightweight high strength aluminium body formed as a monocoque structure

Use of aerospace technology has reduced the size and weight by a massive 40%

Very low profile body - smaller product for the load holding

Very low pull through friction

Low maintenance PTFE bearings

Lightweight, ceramic jaws for ultimate high load performance and resistance to heat and abrasion

Clip-on jaw grips for easy replacement ensure lower cost and weight, important for long life and less waste

Toggle and button latching mechanism - replacing traditional exposed

Easy to operate from various positions

Remote operation compatible

Simple to view on/off status of the jammer

Easy on deck servicing and maintenance

Model	Description	Line Dia	SWL at max line dia
ZXB0812	ZXB Jammer, Black	8-12mm (5/16 - 1/2")	3000kg (6614lbs)
SPARES			



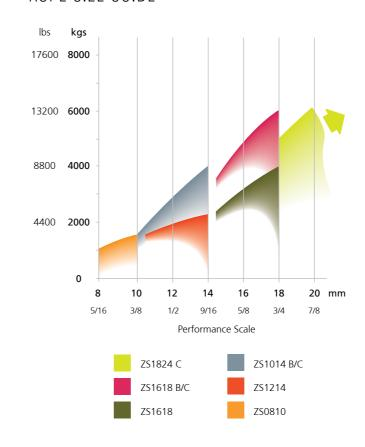
Part	Description
ZXB-KIT12	ZXB Jammer replacement Jaws, Bearings, Rear Cover and Toggle/ Latch Assembly
ZX-BRG12	ZXB Jammer 8-12mm PTFE Bearings
ZX-MLDG12	ZXB Jammer 8-12mm Moulding Se

Unrivalled performance for larger diameters and high loads with winch-controlled release

Lines 8 - 18mm (5/16 - 11/16")

Loads up to 4000kg (8820lbs)

ROPE SIZE GUIDE



FEATURES

Digitally modelled jaw surfaces hold high tech rope securely at it's safe working load

Excellent performance on smaller diameter lines

Easy on-deck service access

Carbon versions available with lightweight, super strength body

Side mount using existing holes in jammer body

Ceramic coated jaws option offers consistent holding of blended covered ropes

Model	Line Dia	SWL at max line dia	Weight
ZS0810	8-10mm (⁵ / ₁₆ - ³ / ₈ ")	1500kg (3310lbs)	750g (26.3oz)
ZS1214	12-14mm (⁷ / ₁₆ - ⁹ / ₁₆ ")	2200kg (4850lbs)	1190g (41.7oz)
ZS1618	16-18mm (5/8-11/16")	4000kg (8820lbs)	2025g (70.9oz)

CUSTOM OPTIONS



BONDED





HANDLE **PRINTING**

CUSTOM **FINISH**

20







ZS Carbon Jammers for ultimate load holding and minimum product weight

Lines 10 - 32mm (3/8 - 1 1/4")

Loads up to 12000kg (26460lbs)

ZS 'P' SERIES JAWS

ZS Jammers are supplied as standard with 'P' Series Jaws which are for use with Dyneema core and polyester cover ropes and are generally used in ZS Alloy Jammers

ZS CERAMIC 'HC' SERIES JAWS

Ceramic Jaws are specially designed for ropes with blended covers: polyester with high-tech fibres such as Aramid, Technora, Codura or Vectran

ZS 'HC' Series Jaws have enhanced grip detail with ceramic coating to resist the polishing and wear caused by loaded rope at high line speed, allowing for faster engagement onto highly loaded line and improving load holding performance

ZS JAW REDUCING KITS

ZS Jaw reducing kits allow for conversion of larger jammers to smaller line sizes

Model	Line Dia	SWL at max line dia	Weight
ZS1014C	10-14mm (³ / ₈ - ⁹ / ₁₆ ")	4000kg (8820lbs)	1024g (36.2oz)
ZS1014B	10-14mm (3/8-9/18")	4000kg (8820lbs)	630g (22.2oz)
ZS1618C	16-18mm (5/8-11/16")	6000kg (13230lbs)	1390g (49.0oz)
ZS1618B	16-18mm (5/8-11/16")	6000kg (13230lbs)	910g (32.1oz)
ZS1824C	18-24mm (11/16-15/16")	8000kg (17640lbs)	2100g (73.5oz)
ZS2632C	26-32mm (1-11/4")	12000kg (26460lbs)	5100g (179.9oz)

FEATURES

ZS Carbon Jammers are supplied with high tensile fasteners for standard mounting. ZS Carbon Jammers can be vertically or side mounted on masts. Custom mounting plates are available for each jammer

Can be set up for remote operation using ZS-RLB (see page 23)

Supplied white painted as standard. Custom finishes and unpainted product also available

ZS Bonded Series

Smaller and lighter than standard models, supplied unpainted for direct bonding. Applications include foredeck tack control lines and remote release locks, bonded to mast and booms

UPGRADES AND SPARES

ZS 'P' Series	For use in:
ZS-JAW08	ZS0810
ZS-JAW12	ZS1214 and ZS1014C
ZS-JAW16	ZS1618 and ZS1618C
ZS-JAW18	ZS1824C

ZS 'HC' Series	For use in:
ZS-JAW08HC	ZS0810
ZS-JAW12HC	ZS1214 and ZS1014C
ZS-JAW16HC	ZS1618 and ZS1618C
ZS-JAW18HC	ZS1824C

Part	Description
ZS-JAW16-12	Line reducing kit for ZS1618 Alloy 'P-Series' Digital Jaw Assembly (PTFE Sliders)
ZS-JAW16-12/B	Line reducing kit for ZS1618B 'P-Series' Digital Jaw Assembly (PTFE Sliders)
ZS-JAW16-12/C	Line reducing kit for ZS1618C 'P-Series' Digital Jaw Assembly (PTFE Sliders)
ZS-JAW16-12HC	Line reducing kit for ZS1618 Alloy 'H' CERAMIC Series Digital Jaw Assembly (PTFE sliders)
ZS-JAW16-12HC/B	Line reducing kit for ZS1618B 'H' CERAMIC Series Digital Jaw Assembly (PTFE sliders)
ZS-JAW16-12HC/C	Line reducing kit for ZS1618C 'H' CERAMIC Series Digital Jaw Assembly (PTFE sliders)
ZS-JAW18-12	Line reducing kit for ZS1824 Carbon Jaw Assembly (PTFE sliders)
ZS-JAW18-12C	Line reducing kit for ZS1824 Carbon CERAMIC Series Digital Jaw Assembly (PTFE

Model	SWL Vertical (kg)	SWL 45 (kg)	SWL Horizontal (kg)
PD/6C	2150	1290	1290
PD/8C	4000	2400	2400
PD/10C	7600	5250	5250
PD/12C	9750	6750	6750

FEATURES

Carbon deck and backing plates

High quality 17-4PH stainless steel

Excellent strength to weight ratio

Increased through laminate bearing surfaces to minimise tearing

Significantly reduced weight to previous padeye range

Improved shock loading resistance

Compact foot print and the ability to 'nest' together

Easily sealed

ZS OPEN POWERJAMMER MOBILE HIGH LOAD JAMMER





7S0810/OPFN

The essential solution for peeling spinnakers, headsails and reefing. Unbeatable in an emergency

Lines 8 - 32mm (5/16 - 1 1/4")

Loads up to 7800kg (17190lbs)

FFATURES

Easily attached to any strong point with a strop

Hinged body can be opened and closed like a snatch-block

Acts as an emergency line clamp in case of winch or other hardware failure, jammed halyards, riding turns or damaged lines

Frees a winch for a sail change

Custom options include rig or deck mounting holes

Model	Line Dia	SWL at max line diameter
ZS0810/OPEN	8-10mm (⁵ / ₁₆ - ³ / ₈ ")	1200kg (2650lbs)
ZS1014/OPEN	10-14mm (³ / ₈ - ⁹ / ₁₆ ")	1800kg (3970lbs)
ZS1418/OPEN	14-18mm (9/ ₁₆ -11/ ₁₆ ")	3200kg (7040lbs)
ZS1824/OPEN	18-24mm (11/ ₁₆ -15/ ₁₆ ")	5200kg (11440lbs)
ZS2632/OPEN	26-32mm (1-1 ¹ / ₄ ")	7800kg (17160lbs)

ZS-RLB REMOTE RELEASE REMOTE OPERATION OF ZS JAMMERS





FEATURES

ZS-RLB and ZS-RLB/L Remote Release Switch

1. Lock ZS-RLB switch in forward 'locking position' - the line is loaded or ready for load

2. Pre-set - with the line under load the ZS-RLB switch is rotated to the 'unlock' position - this pre-tensions the trip line ready for release

3. Fire - load on the line is taken on a winch and ZS Jaws spring to the open position. The load can now be released from the winch, to run freely through the

For use with ZS0810, ZXB0812, ZS1214, ZS1014C, ZS1618 and ZR1014 jammers, all supplied configured for trip line attachment and lead

Allows the jammer to be pre-tensioned to release automatically, when the load is taken on the winch

For use with ZS0810, ZXB0812, ZS1214, ZS1014C, ZS1618 and ZR1014 jammers





TSR ORGANISER

Aft Organiser for diverting lines from clutches and jammers

TSR LOW SHEAVE ORGANISER

Forward Organiser for diverting high loaded lines

FEATURES

20mm and 30mm diameter alloy sheaves

30mm sheaves for diverting large deflection angles and large diameter lines

All rotating sheaves with plain bearings

Alloy top rails

Modular design and assembly – sheaves can be moved to any spacing

Sheave diameters can be optimised for each application

Tulip shaped design reduces friction from vertical deflection

Low profile design

Simple inserting and removal of endless lines

Central shaft designed to spread load through laminate

Titanium parts available to further reduce weight

Custom sheave spacing and Spinlock design service available





SHEAVE DIAMETER MM	20 MM	30 MM	20 MM	30 MM	44 MM
SHEAVE HEIGHT	LOW	LOW	STANDARD	STANDARD	STANDARD
NUMBER OF					
SHEAVES					
2	TSR20L/2	TSR30L/2	TSR20/2	TSR30/2	*
3	TSR20L/3	TSR30L/3	TSR20/3	TSR30/3	*
4	TSR20L/4	TSR30L/4	TSR20/4	TSR30/4	*
5	TSR20L/5	TSR30L/5	TSR20/5	TSR30/5	*
6	TSR20L/6	TSR30L/6	TSR20/6	TSR30/6	*
7	TSR20L/7	TSR30L/7	TSR20/7	TSR30/7	*
8	TSR20L/8	TSR30L/8	TSR20/8	TSR30/8	*
9	TSR20L/9	TSR30L/9	TSR20/9	TSR30/9	*
10	TSR20L/10	TSR30L/10	TSR20/10	TSR30/10	*
11		CONT	ACT SPT@SPINLOCK.(CO.UK	

* CONTACT OUR SPECIAL PROJECTS TEAM FOR:

- Custom sheave spacing (at no additional cost)
- Large organisers up to 1m / 25 sheaves
- Very high load organisers with 44mm sheaves
- Titanium options available
- Custom sheave combinations

SPT@ SPINLOCK.CO.UK

TSF ENDLESS LINE ORGANISER

High load Organiser with opening access

Organiser with opening access for endless lines where code sails will be removed from deck

20mm diameter alloy sheaves

Sheave height reduced to maximise sheave load

Very low profile design

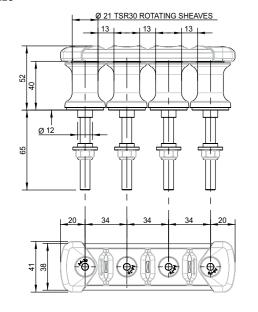
All rotating sheaves with plain bearings

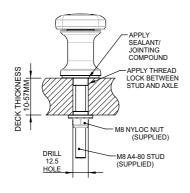
Alloy top plate





TSR20

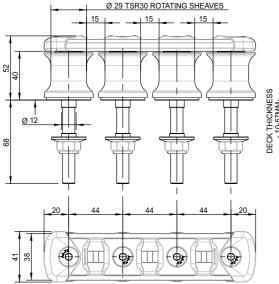


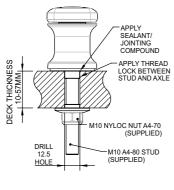





Sheave spacing: Standard product sheave spacing shown Custom spacing available in 1.0mm increments at no additional cost

TSR30





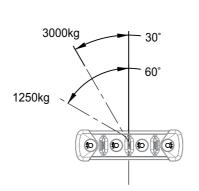


Sheave spacing: Standard product sheave spacing shown Custom spacing available in 1.0mm increments at no additional cost

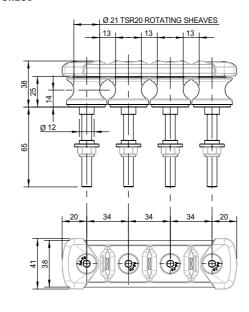
When to use Titanium?

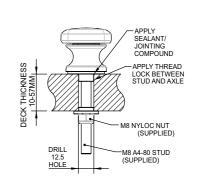
Specify titanium when weight saving is premium

Maximum Loads TSR20 & TSR20L SHEAVE LOAD TOTAL COMBINED SHEAVE LOAD 750kg x number of sheaves 30° DEFLECTED ROPE LOAD 3000kg 60° DEFLECTED ROPE LOAD 1500kg



TSR20L

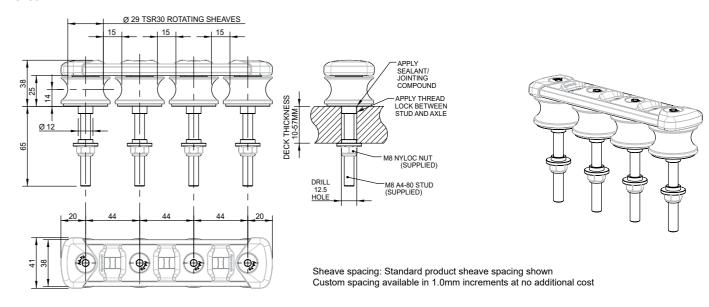






Sheave spacing: Standard product sheave spacing shown Custom spacing available in 1.0mm increments at no additional cost

TSR30L



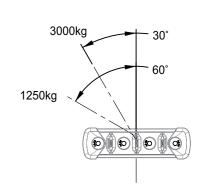
When to use low sheave TSRL?

Use low sheave versions where space is restricted such as in-deck tunnel systems and mast bases

When to use larger diameter 30mm sheaves?

Use 30mm sheaves for diverting highly loaded lines, diverting large deflections and large diameter lines

Maximum Loads	TSR30 & TSR30L
SHEAVE LOAD	2500kg
TOTAL COMBINED SHEAVE LOAD	1250kg x number of sheaves
30° DEFLECTED ROPE LOAD	5000kg
60° DEFLECTED ROPE LOAD	2500kg



TWR SHEAVE RANGE LOW PROFILE, HIGH LOAD DIVERTER



Our TWR Organiser is a development of our successful TSR Organiser Range, offering a high load, single line diverter for lines up to a massive 2.5 tonnes.

FEATURES

Single sheave in 30mm and 44mm diameter

Low profile design with minimal friction from vertical deflection

Full rotating sheave with faired-in top plate

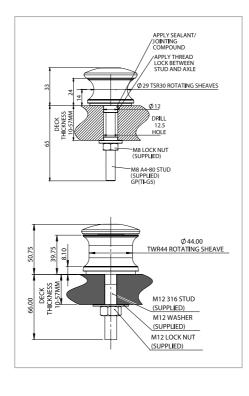
2.5 tonnes maximum sheave load

Simple on-deck servicing

Central shaft designed to spread load through laminate

Titanium parts available to further reduce weight

Competitively priced



Model	Description	SWL	Max Line Dia
TWR/30	Single 30mm sheave	2000kg	16mm
TWR/44	Single 44mm sheave	2500kg	24mm

TWF WINCHFEEDER FOR DIVERTING LINES



Fit a winchfeeder aft of a clutch or jammer to divert lines to an alternative winch

Useful for leading a line from a clutch on one side to an alternative winch

Very low 25mm (1") profile keeps winchfeeders safely out of the traffic

TWF/50M

TWF/63M

Model	Sheave Dia / Type	SWL per sheave	Max Line Dia
TWF/50M	50mm (2") Alloy	800kg (1760lbs)	12mm (1/2")
TWF/63M	63mm (2 ¹ / ₂ ") Alloy	1000kg (2200lbs)	12mm (1/2")

T25 ORGANISER FOR LEADING LINES



FEATURES

Fibre-reinforced construction

Stainless steel 'wear strip' prevents local rope

Symmetric or asymmetric configurations with full range of sheaves

Stainless steel unlinked base for fitting on curved surfaces which simplifies deck sealing

Double stack with BE10/2 or BE10/3 for leading additional lines

Small boat organiser





Model	Sheave Dia/Type	SWL per sheave	Total SWL per unit	Line Dia	Fastener
T25	25mm (1") composite	400kg (880lbs)	No of sheaves x	10mm (³ / ₈ ")	M5 CSK (3/16")

BE10 MULTIPLE BULLSEYE FOR STAND ALONE OR USE WITH T25 ORGANISERS



FEATURES

Versatile new solution for low loaded lines; either fitted alone or double stacked onto new T25 organisers

Integral stainless steel eye construction

Grouped format minimises the deck space for multiple lines

Shape deflects easily to fit concave or convex surfaces

BE10/2s and 3s stack anywhere on the T25 organiser providing a very neat new rope management solution



For Single Bullseye See page 37

Model	Description
BE10/2	Double 10mm bullseye
BE10/3	Triple 10mm bullseye

T38, T50 & TC50 ORGANISERS FOR LEADING LINES



T-Series Organisers guide multiple lines from the mast to banks of clutches or jammers

Lines up to 14mm (9/16")

Loads up to 1500kg (3300lbs)











FEATURES

Minimal overall length

Efficient bearings surface reduces winch effort and increases halyard


Integral end fairings for safe side loading

Asymmetric version reduces deck footprint and saves weight

T38 and T50 can 'stack' for limited deck area or adding extra capacity. T50 will also 'stack' on TC50

Vari-camber feature: all T38 and T50 versions are designed to follow the curve of the deck when fitted

TC50 Organisers are specially developed for higher loads







EAC CARBON TILLER EXTENSION ULTIMATE LIGHTWEIGHT STEERING CONTROL



FEATURES

Featherlight in the hand

Ultimate responsive helm feel

Spinlock's iconic handle shape for fingertip control

Lightweight carbon-fibre componentry

Single piece integrated carbon handle and inner tube

All parts detailed for minimum weight

Maximum use of carbon and titanium parts

Protective zipped bag included


Titanium E-Joint GP with fast-pin for easy removal when not in use Satin clearcoat finish

Available in 900, 1200, 1600 and 2000 lengths


Custom paint finishes available

Special order only

Model	Description	Weight
EAC/900	Ultra Lightweight Full Carbon Tiller Extension (600-900mm)	EAC/900 299g (10.55oz)
EAC/1200	Ultra Lightweight Full Carbon Tiller Extension (750-1200mm)	EAC/1200 339g (11.96oz)
EAC/1600	Ultra Lightweight Full Carbon Tiller Extension (950-1600mm)	EAC/1600 406g (14.32oz)
EAC/2000	Ultra Lightweight Full Carbon Tiller Extension (1350-2000mm)	EAC/2000 461g (16.26oz)











E-DIABOLO E-DIABOLO/J

Convert or replace Spinlock tiller extensions with a Diabolo universal joint. Returns the extension to a vertical position when not in use



Full Swivel E-Joint with Fastpin: E-JOINT

EA & EJ TILLER EXTENSION UNIQUE HELMING PRECISION

PRODUCT

CONNECTION

3D OVAL HANDLE STRAIGHT FOAM GRIP HANDLE E-GRIP

MATERIAL

SILVER ANODISED

MATT BLACK

MATT YELLOW

MATT BLUE

MATT ORANGE

CLEARCOAT

CARBON

EA ASYMMETRIC

E-DIABOLO

EA/900DS

EA/1200DS

EA/1600DS

EA/900DB

EA/1200DB

EA/900DY

EA/1200DY

EA/900DL

EA/1200DL

EA/900DR

EA/1200DR

E-JOINT

(STAINLESS STEEL)

OPTIONAL

ALUMINIUM

EA/900S

EA/1200S

EA/1600S

EA/2000S

FA/900B

EA/1200B

EA/1600B

EA/2000B

EA/900Y

EA/1200Y

EA/900L

EA/1200L

EA/900R

EA/1200R

E-JOINT

(STAINLESS STEEL)

OPTIONAL

ALUMINIUM

EJ/900S

F.I/1200S

EJ/1600S

EJ/2000S

F.I/900B

EJ/1200B

EJ/900DY

EJ/1200Y

EJ/900L

F.I/1200I

EJ/900R

EJ/1200R

EJ JOYSTICK

E-DIABOLO

EJ/900DS

F.I/1200DS

F.I/900DB

EJ/1200DB

EJ/900DY

EJ/1200DY

EJ/900DL

F.I/1200DI

EJ/900R

EJ/1200DR

EAC CARBON

E-JOINT

(TITANIUM)

OPTIONAL



Compact telescopic extensions shaped for precision helming

FEATURES

Straight Handle (EJ) or Oval Handle (EA) Telescopic in four standard lengths

Designed for the hardest conditions; to reduce the strain and increase the sheer enjoyment of helming

The Asymmetric grip improves helming performance with:

- More feedback for accurate and precise control
- More mobility maintains the best helming position for optimum trim and visibility
- Less fatigue correct helming position reduces back pain and improves concentration
 - Allows two-handed helming with arms relaxed into a more comfortable, elbows-down position

Push-button adjustment with Torlon™ ball locking mechanism

Strong stainless-steel swivel joint for precise control

Removable fast pin for easy stowage

Integral shock absorber

Choose EJ Tiller extension for a slimmer grip and for the smaller cockpit ideal for hiking and fast tacking

EJ-GRIP can be upgraded to Asymmetric handle (EA) specification orvice-

DIABOLO VERSION

The Diabolo version is preferred by single-handed yachtsmen. A windsurfingstyle universal joint returns it to a vertical position when not in use. Ideal for boats predominantly tiller steered by autopilot

Convert or replace Spinlock tiller extensions with a Diabolo universal joint. Returns the extension to a vertical position when not in use

Model	Description
E-DIABOLO	Tiller Extension Universal Diabolo Joint
E-DIABOLO/J	Tiller Extension Universal JUMBO Diabolo Joint











SIZES

900 Series (600-900mm) 1200 Series (750-1200mm)

1600 Series (950-1600mm)

2000 Series (1350 - 2000mm)



E-DIABOLO & E-DIABOLO/J



E-BUTTON controls telescopic adjustment



E-JOINT

6	
	5



Protective bags for your EA and EAC tiller extension - Available in 900, 1200, 1600 and 2000 lengths

EAC/900*

EAC/1200*

EAC/1600*


*Custom finish also available

Dual zip enables opening at both ends with rugged, hard-wearing fabric

Model	Description
EA-BAG900	Protective Bag 900 Tiller Series
EA-BAG1200	Protective Bag 1200 Tiller Series
EA-BAG1600	Protective Bag 1600 Tiller Series
EA-BAG2000	Protective Bag 2000 Tiller Series

EJB TILLER EXTENSION UNIQUE HELMING PRECISION

WL LINE LEADS COMPACT STANCHION LEAD SYSTEMS



The latest in lightweight, precision helming

Specifications

EJB/600B

EJB/900B

EJB/1400B

EJB-CLIP

EJB-JOINT

EJB-KIT

Length

600mm (235/8")

900mm (35⁷/₁₆")

1400mm (55¹/₈")

Retaining Clip

Clip and Joint

Replacment Spinflex Joint











360° control - 'Spinflex'™ joint swivels freely through the full 360° arc

'Spinflex'™ holds tiller in helming position, 30° above horizontal for fast, high agility helming

The Spinflex[™] joint is uniquely pre-moulded at a 30° angle to reduce the bending stress both in use and at rest. It is this induced stress that leads to early failures on most vertically mounted joints

UV resistant, extra tough 'Spinflex'™ joint

Triple-wave handle gives a choice of secure grip positions

Responsive 'feel' and precise helm control

Less wrist and grip fatigue

3 lengths - 600mm, 900mm and 1400mm

Hole centres allow:

- upgrade to Spinlock EJ or EA models

- retrofit from other extension types

EJB Joint will fit tubes with inner dimensions 13.5mm



Lines up to 12mm (1/2")

Stanchion ø 25mm (1")

FEATURES

Compact furling line guide system

Reduces line friction during furling

Fairlead model WL/1 straight line guide for intermediate stanchions

Sheave model WL/2 for line entry and exit stanchions with unique tracker-ball angle adjuster for perfect sheave alignment

SWL at max line diameter

300kg (660lbs)

300kg (660lbs)

Complete with fastenings - easy to fit

Line Dia

12mm (1/2")

12mm (1/2")

Replacement sheave for WL/2 available





BE BULLSEYE LOW PROFILE CONTROL LINE GUIDES

WL/1

WL/2



Lines up to 16mm (5/8")

FEATURES

For guiding lines between two fixed points requiring little horizontal or vertical deflection

Guides extra lines to the cockpit cleats and clutches when no organiser sheaves are available

Double screw fitting (except BE06)


Stainless steel rope guide

6mm, 10mm, 12mm and 16mm sizes

Max Line Dia

Low profile avoids snagging

Integral gasket sealed base



For Multiple Bullseye See page 29

	Improves	any o	deck	layou	ıt
--	----------	-------	------	-------	----

BE06 6mm (1/4") BE10/TF 10mm (3/8") BE12/TF 12mm (1/2") BE16/TF 16mm (5/8")

BRS SPINNAKER BLOCK CONTROLLED SPINNAKER HANDLING



This jammer block is for situations where a fixed foot block cannot help: peeling spinnakers or changing a sheet block

FEATURES

Attached with webbing strop, positioned on the toe rail or padeye

No drilling, no clutter on deck

Cam profiled to hold loads up to 20% of the block SWL

Plain bearing sheave provides smooth running at low loads

Excellent durability at high loads

Strop allows fullest rotation for spinnaker sheet use



BRS/63

Model	Sheave Dia	SWL (Sheave)	Safe Cam Load	Line Dia
BRS/50	50mm (2")	800kg (1760lbs)	160kg (352lbs)	6-10mm (¹ / ₄ - ³ / ₈ ")
BRS/63*	63mm (2 ¹ / ₂ ")	1200kg (2640lbs)	240kg (528lbs)	8-12mm (5/16-1/2")
* Alloy sheave				

RF SAILFEEDER PRECISION SAIL GUIDES



New sailfeeders for fast, precise, smooth sail hoists

Model	Tape measurement
RF/MA	Mainsail 11mm (11/16")
RF/H	Headsail 7mm (1/4")
RF/H2	Headsail 7mm (1/4")

FEATURES

Graphite loaded, anodised alloy rollers

Reduced weight for same strength

Electro Polished 17-4PH high grade stainless steel

One piece precision investment casting for ultimate strength

Mainsail feeder RF/MA locates in the mast track below the luff entry and protects luff tape during the hoist. No drilling is needed

Headsail feeder RF/H guides any flaked genoa from the deck cleanly up into the foil

Headsail feeders are supplied with a length of line for attachment in their correct free pivoting position

RF/H2 for 60 feet plus racing yachts







SUA MINI JAMMER FOR USE WITH SMALLER WINCHES



Popular halyard jammer for smaller decks. More power than a camcleat, smaller than a powerclutch





Model	Line Dia	SWL at max line diameter
SUA/1	6-10mm (¹ / ₄ - ³ / ₈ ")	400kg (880lbs)
SUA/2	6-10mm (1/4-3/8")	400kg (880lbs)
SUA/3	6-10mm (¹ / ₄ - ³ / ₈ ")	400kg (880lbs)

ATCU THROTTLE CONTROL RACEBOAT THROTTLE SOLUTION



FEATURES

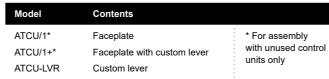
Converts a standard Teleflex™ throttle to a flush socket unit

Provides removable handle, eliminating risk of line snags when sailing

Allows the engine control to be located in the best position for

Custom handle option (ATCU-LVR) recommended for a perfect fit

The ATCU/1 faceplate is designed to fit Teleflex™ model B700B (Teleflex™ unit not supplied)









PXR CAM CLEAT PAGE 8-9

PXR-BRACKET Mast mount for PX & PXR

XAS POWERCLUTCH PAGE 10-11

XAS & XA ACCESSORIES

CAM-XAS Standard replacement cam

X-LBL Handle Labels English, French & German

SA29 Spring Arm

XAS-BASE0408 Base upgrade for smaller diameter line

XAS-BASE0612 Base upgrade

XAS ACCESSORIES

XAS-SMNT Sidemount kit (including fasteners)

XAS-HDL Handle XAS-SIDE Side fairings

XAS-KIT Base, cam, sides & handle

XTS & XCS POWERCLUTCH PAGE 12-13

XTS, XCS, XT & XC ACCESSORIES

CAM-0610 Cam upgrade for 6-10mm line CAM-0610C Ceramic Cam upgrade for 6-10mm line

CAM-0814 Cam upgrade for 8-14mm line CAM-0814C Ceramic Cam upgrade for 8-14mm line

CAM-1216B Cam upgrade for 12-16mm line -

XCS & XC only

CAM1216C Ceramic cam upgrade for 12-16mm line -

XCS and XC only

CAM-0812L Lock-up cam upgrade 8-12mm line CAM-1214L Lock-up cam upgrade 12-14mm line X-BASE Replacement Base XTS & XCS Clutches

Ceramic coated base for XTS & XCS

models

X-BASEC

X-HDL Black aluminium handle XTS-KIT Base, cam and handle

High spec, high visibility handle labels Z-LBL Handle labels English, French & German X-LBL

Plastic side fairings for XTS (pair) XTS-SIDE

XTS-SMNT Converts standard XTS for side mounting XCS-SMNT Converts standard XCS for side mounting **XTS & XCS ACCESSORIES**

XTS-KIT XTS Clutch Service Kit with 8-14mm rope

range cam module, base and handle

XTS-KIT0610 XTS Clutch Service Kit with 6-10mm rope range cam module, base and handle

XTS/XCS Clutch Upgrade Kit - CERAMIC XTS-KIT0610C 6-10mm Cam Module & Base, plus Light

Weight handle.

XTS-KIT0814C XTS/XCS Clutch Upgrade Kit - CERAMIC 8-14mm Cam Module & Base, plus Light

Weight handle.

XT & XC ACCESSORIES

X-SIDE Plastic side fairings for XT only (pair)

XTR POWERCLUTCH

PAGE 16

XTR-KIT Handle and cam/base module for 8-12mm

XTR-HDL XTR Handle

XTR-CAM0812 Cam/base module 8-12mm

XTR-SMNT Converts standard XTR for side mounting

ZR JAMMER PAGE 17

XX-ROLL+

ZR-JAW10 Jaw assembly for ZS1014

XXA. XXB and XXC POWERCLUTCH **PAGE 18-19**

XX-KIT Jaw assembly for XX0812 XX-ROLL Standard roller set

XX-MLDG Moulding kit for models 2010+ XX-HDLB Handle assembly (black) for XXA and

TORLON™ roller set

XXB

XX-LOCK XX0812 Lock open kit

XXB-KIT Jaw assembly for XXB0812 XXC-KIT Jaw assembly for XXC0812

XXC-HDLB Black Handle Kit XXC-HDLS Silver Handle Kit

XXC-SMNT Side Mount Kit

SEE SPINLOCK.CO.UK/PORTAL FOR IMAGES

UPGRADES & **SPARES** FOR CONTROL

ZXB POWERJAMMER

PAGE 20

ZXB-JAW12 ZXB Jammer 8-12mm Jaw Grips

Ceramic

ZXB-KIT12 ZXB Jammer replacement Jaws,

Bearings, Rear Cover and Toggle/Latch

Assembly

ZX-BRG12 ZXB Jammer 8-12mm PTFE Bearings

ZX-MLDG12 ZXB Jammer 8-12mm Moulding Set

ZS POWERJAMMER

PAGE 20-21

ZS-JAW08 ZS0810 Jaw Assembly

ZS-JAW08HC ZS0810 'Ceramic' Jaw Assembly ZS-JAW12 ZS1214 and ZS1014C 'P' Series Jaw

Assembly

ZS-JAW12HC ZS1214 and ZS1014C 'Ceramic' Jaw

Assembly

ZS-JAW16 ZS1618 and ZS1618C 'P' Series Jaw

Assembly

ZS-JAW16HC ZS1618 and ZS1618C 'Ceramic' Jaw

Assembly

ZS-JAW18 ZS1824C 'P' Series Jaw Assembly

ZS-JAW18C ZS1824C 'Ceramic' Jaw Assembly

ZS-MNT0810 Alloy mounting plate ZS-MNT1214 Alloy mounting plate ZS-MNT1618 Alloy mounting plate 7S-MNT1014C Alloy mounting plate ZS-MNT1618C Alloy mounting plate ZS-MNT1824C

Alloy mounting plate 7-I BI High spec, high visibility handle labels

ZS-HDL ZS1014C & ZS1214 handle only

TSR ORGANISER PAGE 24-27

TSR30L-ESHVF

TSR20-RL/2 Rail Pair(2) for 2 x 20mm Sheave (1 rope)

with min sheave spacing

TSR20-RL/3 Rail Pair(2) for 3 x 20mm Sheave (2 rope)

with min sheave spacing

TSR20-RL/4 Rail Pair(2) for 4 x 20mm Sheave (3 rope)

with min sheave spacing

TSR20L End Sheave Assembly Fixed

TSR20-RL/5 Rail Pair(2) for 5 x 20mm Sheave (4 rope)

with min sheave spacing

TSR20-RL/6 Rail Pair(2) for 6 x 20mm Sheave (5 rope) with min sheave spacing

TSR20-RL500 Rail Pair(2) 500mm long each rail TSR20-RL1000 Rail Pair(2) 1000mm long each rail TSR20/SHV TSR20 Sheave Assembly - Single TSR20/LSHV TSR20 Sheave Assembly - Single TSR20L-ESHV TSR20L End Sheave Assembly - Pair

TSR20L-ESHVF TSR20L End Sheave Assembly Fixed -

Sinale

TSR30/SHV TSR20 Sheave Assembly - Single TSR30/LSHV TSR20 Sheave Assembly - Single TSR30L-ESHV TSR20L End Sheave Assembly - Pair

Single

T-SERIES ORGANISER **PAGE 29-30**

T38-C

Composite 38mm (11/2") TB17

> TB series only (pre 2002) Composite 38mm (1¹/₂")

T38 series only

T38-A Alloy 38mm (11/2") T38 series only

T50-C Composite 50mm (2") T50 or TA (pre

T50-A Alloy 50mm (2") T50 or TA

(pre 2002)

T50-END T50 Plastic End Cap Moulding (Pair) T38-END T38 Plastic End Cap Moulding (Pair)

EA & EJ TILLER EXTENSION PAGE 34-35

EA-HDL Handle option asymmetric EJ-HDL Handle option parallel E-GRIP Tube sleeve grip

E-DIABOLO Stand up universal joint E-JOINT Full swivel joint with fastpin

E-SHOCK Shock absorber

E-SLEEVE Replacement pivot housing E-FASTPIN Full swivel joint release pin

E-BUTTON Control button

E-CLIP Tiller clip for all models E-KIT Button, clip and sleeve

EJB TILLER EXTENSION PAGE 36

EJB-CLIP Retaining Clip

EJB-JOINT Replacement Spinflex[™] Joint

EJB-KIT

WL FURLING LINE LEAD

PAGE 37

WL-SHEAVE Replacement sheave for WL/2

BRS SPINNAKER BLOCK

PAGE 38

BRS-STROP Replacement strop for both models

ATCU THROTTLE CONTROL **PAGE 39**

ATCU-LVR Custom lever for throttle control

40

WEIGHTS & FASTENERS

PAGE	PRODUCT	MODEL	WEIGHT	FASTENERS	SUPPLIED	CSK HEAD	PAN HEAD	STUD	HEX HEAD
23	PD PADEYE	PD/6C	75g (2.6oz)	2 x M6 (1/4")	✓	-	-	-	-
		PD/8C	142g (5.0oz)	2 x M8 (5/16")	\checkmark	-	-	-	-
		PD/10C	244g (8.6oz)	2 x M10 (3/8")	✓	-	-	-	-
		PD/12C	385g (13.5oz)	2 x M12 (1/2")	✓	-	-	-	-
24	TSR SERIES ORGANISER	TSR	for details contact	ct spt@spinlock.co.uk	✓	✓	-	-	-
28	TWR SHEAVE RANGE	TWR/30	138g (4.9oz)	1 x M8 (5/16")	✓	-	-	-	-
		TWR/44	280g (9.9oz)	1 x M12 (1/2")	\checkmark	-	-	-	-
28	TWF WINCHFEEDER	TWF/50M	200g (7.0oz)	1 x M10 (3/8")	✓	-	-	-	-
		TWF/63M	325g (11.4oz)	1 x M12	✓	-	-	-	-
29	T25 ORGANISER	T25	64g (2.2oz) for 2	M5 (3/16")	-	✓	✓	-	-
			20g (0.7oz) per e	extra sheave					
29	BE MULTIPLE BULLSEYE	BE10/2	16g (0.6oz)	2 x M5 (3/16")	-	✓	-	-	-
		BE10/3	24g (0.9oz)	2 x M5 (3/16")	-	✓	-	-	-
30	T SERIES ORGANISER	T38	115g (4.0oz) for	2 M6 (1/4")	-	✓	-	-	-
		T50	185g (6.5oz) for	2 M8 (5/16")	-	✓	-	-	-
		TC50	575g (20.1oz) fo	r 2 M8 (5/16") (A4-80)	✓	✓	-	_	-
		TC50/D	750g (26.3oz) fo	r 2 M8 (5/16") (A4-80)	✓	✓	-	_	-
33	EAC CARBON TILLER	EAC/900	299g (10.55oz)	2 x M5 (3/16")	✓	✓	-	_	_
	EXTENSION	EAC/1200	339g (11.96oz)	2 x M5 (3/16")	✓	✓	-	-	-
		EAC/1600	406g (14.32oz)	2 x M5 (3/16")	✓	√	-	-	-
		EAC/2000	461g (16.26oz)	2 x M5 (3/16")	✓	✓	-	-	-
34	EA TILLER EXTENSION	EA/900S	690g (24.2oz)	2 x M5 (3/16)	√	√	_	_	
		EA/1200S	780g (27.3oz)	2 x M5 (3/16)	√	✓	-	-	-
		EA/1600S	800g (1lb 12oz)	2 x M5 (3/16)	√	✓	-	-	-
		EA/2000S	900g (1lb 15oz)	2 x M5 (3/16)	✓	✓	-	_	_
35	EJ TILLER EXTENSION	EJ/900S	445g (15.6oz)	2 x M5 (3/16)	√	√	_		
		EJ/1200S	510g (17.9oz)	2 x M5 (3/16)	✓	✓	-	_	_
		EJ/1600S	800g (1lb 12oz)	2 x M5 (3/16)	√	✓	-	_	_
		EJ/2000S	900g (1lb 15oz)	2 x M5 (3/16)	√	√	-	_	_
36	EJB TILLER EXTENSION	EJB/600B	125g (4.4oz)	2 x M5 (3/16")			√		
		EJB/900B	170g (6.0oz)	2 x M5 (3/16")	-	-	√	_	_
		EJB/1400B	255g (8.9oz)	2 x M5 (3/16")	_	_	√	_	_
37	WL FURLING LINE LEAD	WL/1	40g (1.4oz)	Stanchion: 25mm (1")				
		WL/2	70g (2.5oz)	Stanchion: 25mm (1"					
37	BE BULLSEYE	BE06	5g (0.18oz)	1 x M4 (5/32")	-	√			
		BE10/TF	8g (0.28oz)	2 x M4 (5/32")		√			
		BE12/TF	14g (0.49oz)	2 x M5 (3/16")	_	∨	_	_	_
		BE16/TF	35g (1.2oz)	2 x M6 (3/10)	-	√	-	-	-

WEIGHTS & FASTENERS


PAGE	PRODUCT	MODEL	WEIGHT	FASTENERS	SUPPLIED	CSK HEAD	PAN HEAD	STUD	HEX HEAD
38	BRS SPINNAKER BLOCK	BRS/50	250g (8.8oz)	Soft attachment	-	-	-	-	-
38	SUA MINI JAMMER	SUA/1	170g (6.0oz)	4 x M6 (1/4")	-	-	✓	-	-
		SUA/2	250g (8.8oz)	4 x M6 (1/4")	-	-	\checkmark	-	-
		SUA/3	350g (12.3oz)	4 x M6 (1/4")	-	-	\checkmark	-	-
39	RF SAILFEEDER	RF/MA	136g (4.8oz)	Sail: Mainsail Tape: 11mm (7/16")					
		RF/H	140g (4.9oz)	Sail: Headsail (single) Tape: 7mm (1/4")					
		RF/H2	219g (7.7oz)	Sail: Headsail Tape:	7mm (1/4")				
39	ATCU ENGINE	ATCU/1	260g (9.1oz)	4 x M5 (3/16")	✓	✓	✓	-	-
	THROTTLE CONTROL	ATCU/1+	380g (13.3oz)	4 x M5 (3/16")	\checkmark	\checkmark	\checkmark	-	-
		ATCU-LVR	107g (3.8oz)	-	-	-	-	-	-
			,	, ,			-	-	




42 43

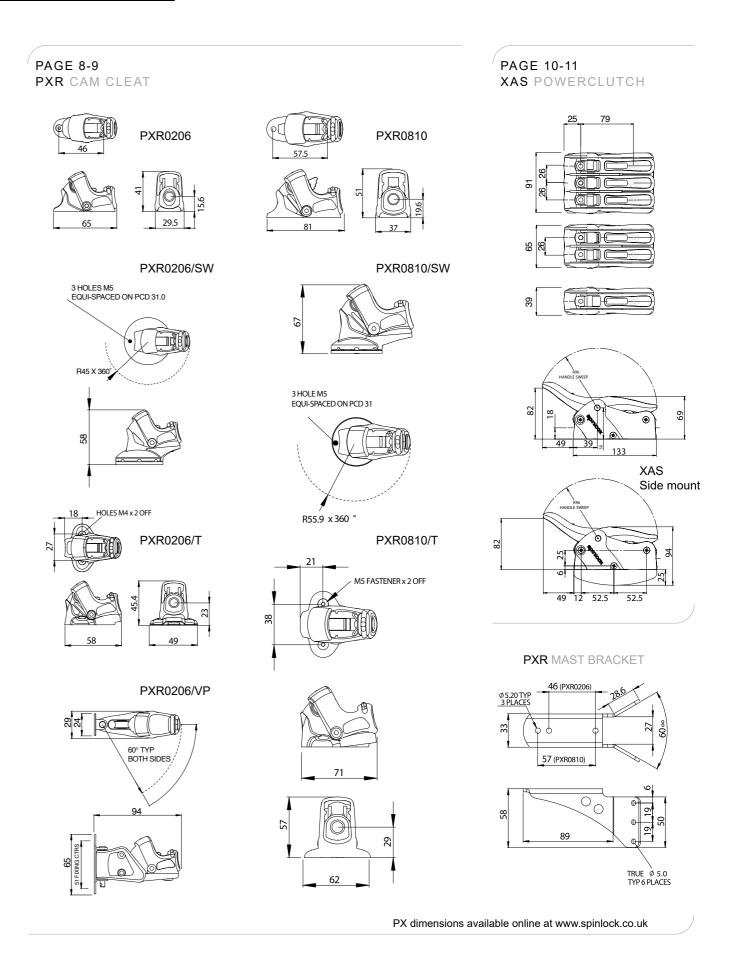
WEIGHTS, FASTENERS & DIMENSIONS

ALL TECHNICAL DATA IS AVAILABLE AT SPINLOCK.CO.UK AND PROSUPPORT@SPINLOCK.CO.UK



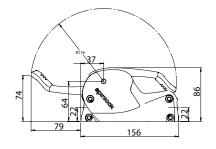


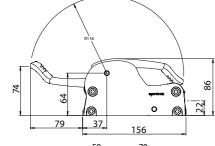
DIMENSIONS

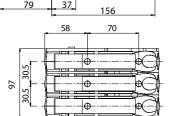


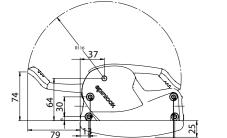
Drawings not to scale: Do not use as drill templates

PAGE 12-13 XTS & XCS POWERCLUTCH

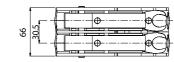




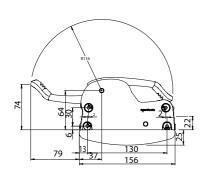




* illustrated with sidemount kit





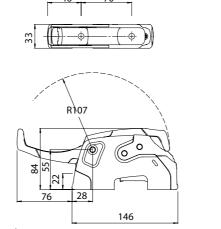


PAGE 18-19 XX POWERCLUTCH

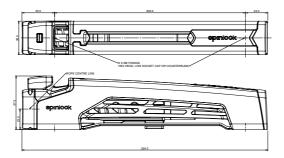
35

Drawings not to scale: Do not use as drill templates

PAGE 16 XTR POWERCLUTCH

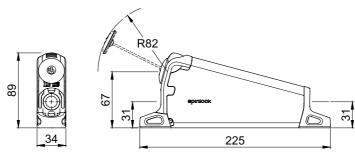


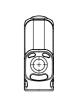
PAGE 14-15 XTX POWERCLUTCH

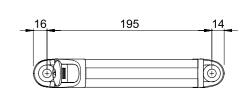






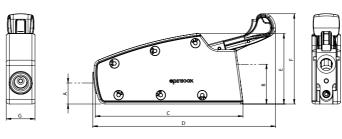






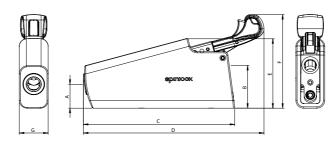
PAGE 20-21

ZS POWERJAMMER



		ZS0810	ZS1214	ZS1618
Α	Rope Entry Height	25mm	27mm	33mm
В	Rope Exit Height	43mm	51mm	60mm
С	Body Length	163mm	190mm	218mm
D	Length all Over	173mm	235mm	261mm
E	Body Height	78mm	91mm	108mm
F	Height Overall	95mm	116mm	130mm
G	Body Width	31mm	37mm	46mm

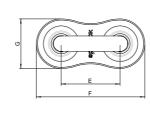
ZS CARBON POWERJAMMER

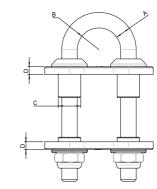


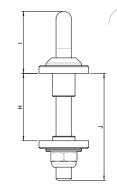
		ZS1014C	ZS1618C	
Α	Rope Entry Height	31mm	37mm	
В	Rope Exit Height	55mm	63mm	
С	Body Length	195mm	224mm	
D	Length all Over	233mm	260mm	
E	Body Height	90mm	105mm	
F	Height Overall	121mm	134mm	
G	Body Width	37mm	46mm	

Drill guides available at spinlock.co.uk

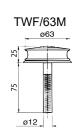
PAGE 23 **PD** PADEYE







PAGE 28 TWF WINCHFEEDER





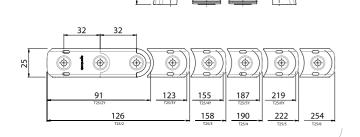
	Α	В	С	D	E	F	G	н	I	J
PD/6C	6mm	10mm	10mm	3mm	Drill 2 x 10.5mm Holes on 25.0 Centres	45mm	20mm	Max 42.0 Min 8.0	24.2mm	55mm
PD/8C	8mm	12mm	12mm	3mm	Drill 2 x 12.5mm Holes on 32.0 Centres	58mm	26mm	Max 47.0 Min 13.0	30.0mm	62mm
PD/10C	10mm	14mm	15mm	5mm	Drill 2 x 15.5mm Holes on 38.0 Centres	70mm	32mm	Max 45.0 Min 23.0	40.0mm	69mm
PD/12C	12mm	18mm	17mm	5mm	Drill 2 x 17.5mm Holes on 50.0 Centres	88mm	38mm	Max 45.0 Min 23.0	46.0mm	86mm
rill guides	available	e at spinl	ock.co.u	ık						

Drawings not to scale: Do not use as drill templates

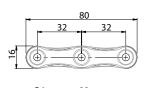
PAGE 17 ZR JAMMER

DIMENSIONS

PAGE 29 T25 ORGANISER

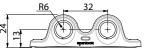


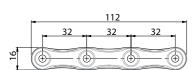
PAGE 29 BE MULTIPLE BULLSEYE



BE10/2

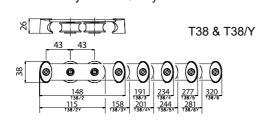
BE10/3

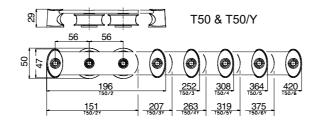


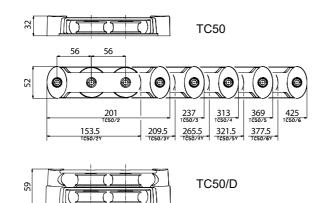


PAGE 30 T SERIES ORGANISER

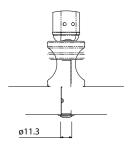
Symmetric & Asymmetric versions

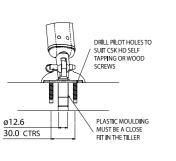


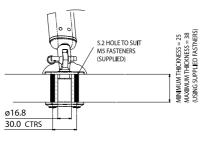




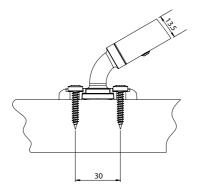
PAGE 34-35 EA & EJ TILLER EXTENSION



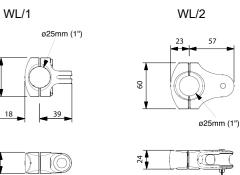




PAGE 36
EJB TILLER EXTENSION



PAGE 37 WL LINE LEAD



BE16/TF

17.0mm

39.3mm

52.4mm

32.0mm

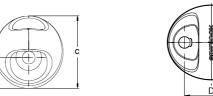
39.0mm

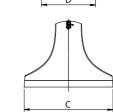
20.5mm

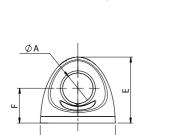
PAGE 37 BE BULLSEYE

BE06

dia. a







BE06

7.0mm

22.5mm

23.6mm

10.0mm

15.6mm

8 2mm

BE10/TF

11.0mm

27.8mm

32.8mm

24.4mm

12 8mm

BE12/TF

13.5mm

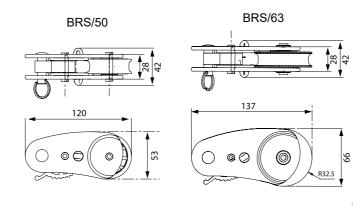
33.3mm

39.3mm

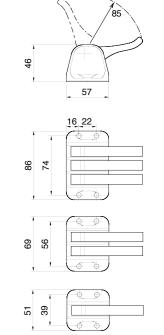
29.3mm

15 5mm

PAGE 38 BRS SPINNAKER BLOCK



PAGE 38 SUA MINI JAMMER





PRODUCT	DECKVEST	DECKVEST	DECKVEST	DECKVEST	DECKVEST
	VITO Technical offshore	All sailors who	For those wanting	Ultra lightweight	Junior lifejacket
RECOMMENDED FOR:	lifejacket with hydrostatic inflation and optional Harness Release System. Developed from our work with the Volvo Ocean Race	require a full specification offshore lifejacket front opening and optional Harness Release System	an ultra lightweight lifejacket with the added security of a deck harness	lifejacket for fast craft, all sail & powerboats. Ideal for inshore & coastal waters	harness for kids approximately 8-1 years old who wei 20-50kg
USCG AND TC WHERE AVAILABLE	-	-	•	•••	-
50N BUOYANCY	-	-	-	-	-
100N BUOYANCY	-	-	-	-	✓
150N BUOYANCY	-	-	-	-	-
170N BUOYANCY	✓	✓	✓	✓	-
275N BUOYANCY	•	• •	•	-	-
275N TWIN CHAMBER	-	-	-	-	-
UML PRO SENSOR ELITE	-	✓	-	-	-
UML MK5	-	-	✓	✓	✓
HAMMAR®	✓	-	-	-	-
HALKEY ROBERTS V95000 PRO HYDRO	-	-	-	-	-
HALKEY ROBERTS V87000M (MANUAL)	-	-	-	-	-
SIZE	One Size	One Size	One Size	One Size	One Size
COLOUR	•	Colours 170N only	••	•••••	••
PRODUCT WEIGHT	170N -1240g (2lb 12oz) 275N - 1500g (3 lbs 5oz)	170N -1300g (2lb 9oz) 275N -1500g (3lbs oz)	170N -860g (2lb 9oz) 275N -1200g (2lbs 6oz)	860g (1lb 14.3oz)	720g (1lb 9.4oz)
DECK HARNESS	✓	✓	✓	-	✓
HARNESS RELEASE SYSTEM (HRS™)	Optional	Optional	-	-	-
PACK ATTACHMENT POINTS	✓	✓	✓	✓	✓
CROTCH STRAP	✓	✓	✓	✓	✓
SPRAYHOOD	✓	✓	Optional Accessory	Optional Accessory	Optional Accessory
SAFETY LINE CUTTER	Optional Accessory	Optional Accessory	Optional Accessory	Optional Accessory	Optional Accessory
PYLON™ LIFEJACKET LIGHT	✓	✓	Optional Accessory	Optional Accessory	Optional Accessory
LUME-ON™ LIGHTS	✓	✓	Optional Accessory	Optional Accessory	Optional Accessory
AIS MOB1	Optional Accessory	Optional Accessory	Optional Accessory	Optional Accessory	Optional Accessory
5 YEAR WARRANTY	✓	✓	✓	✓	✓
THROUGH LIFE SUPPORT	✓	✓	✓	✓	✓

DECKVEST NEMO+	DECKVEST NEMO	WING & FOIL PFD	ALTO BELT PACK
Foam150N lifejacket and harness in two junior sizes: Infant >15kg and Child 15-30kg	Foam lifejacket for children weighing 15-30kg. Perfect for boating	Ultra lightweight 50N flotation for keelboat, dinghies, RIBs and watersports	75N inflatable bouyancy aid for watersports, tenders and other inshore activities. ISO 12402-6: 2020 – Special Application Lifejacket
*	### + ## ## ## ## ## ## ## ## ## ## ## #	-	
-	-	✓	(75N actual)
✓	✓	-	-
✓	✓		
-	-	-	-
-	-	-	-
-	-	-	-
-	-	-	-
-	-	-	-
-	-	-	-
-	-	-	-
-	-	-	✓
Infant & Child	One Size	XS, S, M, L, XL	One Size
00	9	•••	••••
600g (1lb 5.16oz) 720g (1lb 9.4oz)	720g (1lb 9.4oz)	470g (1lb 0.6oz)	376g (13.3oz)
✓	-	-	-
-	-	-	-
-	-	-	-
✓	✓	-	-
-	-	-	-
-	-	-	-
-	-	-	-
-	-	-	Optional Accessory
-	-	-	-
✓	✓	2 years	2 years
✓ ✓ ✓		✓	✓

DURO SOLAS			DURO+
275N twin chamber lifejacket for marine professionals requiring SOLAS approved flotation 275N twin chamber lifejacket with deck harness for marine professionals requiring SOLAS approved flotation		170N/275N lifejacket designed for commercial and marine professionals	275N lifejacket with deck harness designed for commercial and marine professionals
-	-	-	-
-	-	-	-
-	-	-	-
			-
-	-	✓	-
-	-	✓	✓
✓	✓	-	-
-	-	√ Standard	✓
✓	✓	✓	-
-	-	-	-
-	-	-	-
-			-
One Size One Size		One Size	One Size
•	•	••	•
2002g (4lb 6.6oz)	2005g (4lb 6.7oz)	170N-950g (2lb 1.5oz) 275N-1250g (2lb .1oz)	950g (2lb 1.5oz
-	✓	-	✓
-	-	-	-
✓	✓	✓	✓
✓	✓	✓	✓
Optional Accessory	Optional Accessory	Optional Accessory	Optional Accessory
-	Optional Accessory	-	Optional Accessory
✓	√	Optional Accessory	Optional Accessory
Optional Accessory	Optional Accessory	Optional Accessory	Optional Accessory
Optional Accessory	Optional Accessory	Optional Accessory	Optional Accessory
2 years	2 years	2 years	2 years
✓	✓	✓	✓

HARNESS RELEASE SYSTEM (HRS™)

ISO12402-1 Deck Safety Harness

Soft loop attachment point for safety line, located on front of lifejacket for ease of access. The soft loop attachment point for safety line can be released in an emergency to free a person from their safety line

- · Activation handle located behind soft loop, easy to locate, grab and pull
- · Soft loop attachment released and open
- · User separated from safety line and boat
- · Easily reset to use again







1) PULL HRS™ HANDLE TO ACTIVATE

2) HARNESS LOOP RELEASES



DECKVEST **6D** LIFEJACKET HARNESS WITH OPTIONAL HRS

FEATURES

170N and 275N Buoyancy

One Size

UML Pro Sensor Elite activation system

Improved front opening buckle with smooth body adjuster system

Optional Harness Release System (HRS™)

Enhanced shoulder fit system for the perfect fit – every time – all day

Enhanced back profile for clean, unobtrusive look and fit

Hard wearing coated fabrics in key areas

New sprayhood design with large visor – stored away from neck Firing system on rear of bladder for improved comfort and reduced

snagging when inflated

40mm Single Leg Strap with stowage pocket - extra wide, easy to

Pylon 360° lifejacket light fitted

Lume-On bladder illumination lights fitted

MOB1 Beacon AIS Compatible

5 Year Warranty

275N Benefits

Optional Fitting

DW-MOB/1-F

DW-MOB/2-F

DW-HRS/6D-F

DW-RAK/E170

DW-RAK/E275

170N is the recommended buoyancy for offshore sailing. Although a little bulkier and marginally heavier, a 275N lifejacket may be of benefit to certain

- · Can be of benefit to larger users
- · May turn over a face-down body quicker
- · May hold the user's head higher out of water
- Supports the extra weight of tools or equipment and provides extra flotation for commercial users

Model	Description
Deckvest 6D 170N	
DW-LJH6D/A	Deckvest 6D 170N (Charcoal & Black)
DW-LJH6D/ACY	Deckvest 6D 170N (Citrus & Black)
DW-LJH6D/APB	Deckvest 6D 170N (Pacific Blue & Black)
DW-LJH6D/ATW	Deckvest 6D 170N (Tropic White & Black)
DW-LJH6D/AMR	Deckvest 6D 170N (Red & Black)
DW-LJH6D/A/HRS	Deckvest 6D 170N with HRS System (Charcoal & Black)
DW-LJH6D/ACY/HRS	Deckvest 6D 170N with HRS System (Citrus & Black)
DW-LJH6D/APB/HRS	Deckvest 6D 170N with HRS System (Pacific Blue & Black)
DW-LJH6D/ATW/HRS	Deckvest 6D 170N with HRS System (Tropic White & Black)
DW-LJH6D/AMR/HRS	Deckvest 6D 170N with HRS System (Red & Black)
Deckvest 6D 275N	
DW-LJH6D/A275	Deckvest 6D 275N (Charcoal & Black)
DW-LJH6D/A275/MR	Deckvest 6D 275N (Red & Black)
DW-LJH6D/A275/HRS	Deckvest 6D 275N with HRS System (Charcoal & Black)
DW-LJH6D/A275/MR/HRS	Deckvest 6D 275N with HRS System (Red & Black)

AIS MOB1 Beacon Unit Fitted

ELITE Lifejacket Re-arming Kit (33g cylinder)

ELITE Lifejacket Re-arming Kit (33g cylinder)











CE approved

ISO12402-3 150N Lifejacket ISO12402-2 275N Llifejackets

Ocean Signal MOB2 AIS Beacon Unit Fitted Deckvest 6D Harness Release System Fitted ISO12401 Deck Harness

DECKVEST **6D** LIFEJACKET HARNESS WITH OPTIONAL HRS™



PYLON™ LIFEJACKET Light fitted (Solas approved)









SHOULDER FIT SYSTEM, SITS ON SHOULDERS FOR A COMFORTABLE FIT

COVERED QUICK-BURST ZIP

RECESSED Manual Activation Handle



CHEST PACK Attachment Points









HIGHLY VISIBLE RED LIFTING STRAP





ORAL INFLATION TUBE & Whistle FITTED







BACK Adjustment





PRO SENSOR Elite

















AIS MOB1 UNIT



: PYLON™ LIFEJACKET LIGHT FITTED (SOLAS APPROVED)



STRUCTURED SPRAY HOOD FITTED



SHOULDER FIT SYSTEM, SITS ON SHOULDERS FOR A COMFORTABLE FIT



COARSE AND FINE TUNE ADJUSTMENT. FIT LIFEJACKET TO : BODY SIZE



RECESSED MANUAL ACTIVATION HANDLE



CHEST PACK ATTACHMENT



BURST



VISIBLE **RED LIFTING**







LUME-ON™ LIFEJACKET ILLUMINATION



ORAL INFLATION TUBE & : WHISTLE FITTED



BELT END : TIDY & LIGHTWEIGHT



: METAL BUCKLE



HAMMAR

INFLATION

SYSTEM

HYDROSTATIC





LIGHTWEIGHT

SOFT LOOP

SAFETY LINE





FABRIC & ADDED PROTECTION IN HIGH IMPACT AREAS

IS012402 INTEGRATED

DECK

HARNESS

FEATURES

Striking design finish in durable rip stop fabric

170N or 275N buoyancy

Hammar hydrostatic automatic inflator

Optional Harness Release System (HRS™)

Structured fit allows easy donning with simple to adjust buckles

Coarse and fine tune adjustment. Fit lifejacket to body size. Fine tune

adjust each time for layers

Structured sprayhood

Pylon™ 360 lifejacket light fitted

Lume-On™ bladder illumination lights fitted

40mm leg strap with stowage

Through Life Support (TLS) registration extends product warranty to

HARNESS RELEASE SYSTEM (HRS™) OPTIONAL

ISO 12401 Deck Safety Harness

Soft loop attachment point for safety line can be released in an emergency to free a person from their safety line

- · HRS Release handle located located behind soft loop, easy to locate, grab and pull
- · Soft loop attachment released and open
- · User separated from safety line and boat







1) PULL HRS™ HANDLE TO ACTIVATE

2) HARNESS LOOP RELEASES



Model	Description
DW-VT/H170	Deckvest VITO 170N Lifejacket Harness
DW-VT/H170/HRS	Deckvest VITO 170N Lifejacket Harness with HRS
DW-VT/H275	Deckvest VITO 275N Lifejacket Harness
DW-VT/H275/HRS	Deckvest VITO 275N Lifejacket Harness with HRS
Optional Fitting	

Optional Fitting	
DW-MOB/1-F	Ocean Signal MOB1 Beacon Unit Fitted
DW-MOB/2-F	Ocean Signal MOB2 AIS Beacon Unit Fitted
DW-PCC-F	Chest Pack Fitted
DW-CTR	Safety Line Cutter and Stowage Pouch
DW-RAK/E170	ELITE Lifejacket Re-arming Kit (33g cylinder)
DW-RAK/E275	ELITE Lifejacket Re-arming Kit (33g cylinder)





UKCA and CE approved ISO12402-3 150N Lifejacket ISO12402-2 275N lifejackets ISO12401 Deck Harness

58 59

DECKVEST LITE & LITE+ 170N ULTRA-LIGHTWEIGHT LIFEJACKET

DECKVEST LITE ULTRA-LIGHTWEIGHT LIFEJACKET



: MOB1

UNIT

PYLONTM



LIFEJACKET

LIGHT



HOOD



SINGLE

CROTCH

STRAP





FIXED BACK STRAP & COLOUR MATCH WEBBING

MANUAL : ACTIVATION HANDLE & OUICK BURST ZIP



CHEST PACK ATTACHMENT



MANIIAI CONVERSION AVAILABLE



LUME-ON™

LIFEJACKET

ILLUMINATION

LIGHTS FITTED

HIGHLY RED LIFTING -----

ORAL

INFLATION

TUBE &

WHISTLE



FIRING

HEAD





COMPACT <u>LITE</u>+ UML MK5







LITE+

METAL

RECESSED

FEATURES

New clean, contemporary design

Designed for the perfect fit - every time

Lightweight low profile

Durable honeycomb ripstop cover fabric

170N (38lbs) buoyancy

UML MK5 inflator

One size

Single crotch strap with recessed clip reduces risk of snagging

Muted highly reflective panel detail

Clipping area for PLB / VHF

Optional Lume-On™ bladder illumination lights

Optional Pylon™ 360 degree lifejacket light

Attachment point for optional Sprayhood

Attachment point for optional Chest Pack

Attachment point for kill cord or VHF leash

Webbing end tidy

Neoprene neck panel for added comfort

Through Life Support (TLS) Registration extends product warranty to











Flow Green (AFG)



Bleach White (BW)



Seagrass Green (SG)



Mercury Red (MR)



MERCURY RED SEAGRASS GREEN







PACIFIC BLUE



Model Description DW-LTE/A Deckvest LITE, Black DW-LTE/APB Deckvest LITE, Pacific Blue DW-LTE/AFG Deckvest LITE, Flow Green DW-LTE/ABW Deckvest LITE, Bleach White

Deckvest LITE, Seagrass Green

Deckvest LITE, Mercury Red

Optional Fitting

DW-LTE/ASG

DW-LTE/AMR

DW-SHD/170-F Deckvest LITE sprayhood Fitted DW-PYL/L1-F Pylon™ lifejacket light Fitted DW-LMN-F Lume-On™ Fitted DW-MOB/1-F Ocean Signal MOB1 Beacon Unit Fitted DW-MOB/2-F Ocean Signal MOB2 AIS Beacon Unit Fitted DW-MAK UML Manual Conversion Kit Available Fitted

UKCA and CE approved

ISO12402-3 150N Lifejacket

ISO 12402-6 Special application lifejackets

60 61









DECKVEST LITE+ ULTRA-LIGHTWEIGHT LIFEJACKET WITH HARNESS

FEATURES

Harness version of the popular Deckvest LITE

Lifejacket Harness with soft loop safety line clipping point

170N and 275N buoyancy

Quick and easy to use anodised buckle

Designed for the perfect fit - every time

UML MK5 inflater

Lightweight low profile design

Durable honeycomb ripstop cover fabric

One size

Single crotch strap with recessed clip reduces risk of snagging

Clipping area for PLB / VHF

Optional Lume-On™ bladder illumination lights

Optional Pylon™ 360 degree lifejacket light

Attachment point for optional Sprayhood

Attachment points for optional Chest Pack

Attachment point for kill cord or VHF leash

Webbing end tidy

Neoprene neck panel for added comfort

Through Life Support (TLS) Registration extends product warranty to

5 years







275N has unique "high lift" bladder for additional height and stability in the water

NEW SUN YELLOW

Model	Description
DW-LTH/A	Deckvest LITE+ 170N, Black
DW-LTH/ASY	Deckvest LITE+ 170N, Sun Yellow
DW-LTH/A275	Deckvest LITE+ 275, Black
Optional Fitting	
DW-SHD/170-F	Deckvest LITE Sprayhood Fitted

DW-PYL/L1-F Pylon™ Lifejacket light Fitted DW-LMN-F Lume-On™ Bladder Illumination Lights Fitted DW-MOB/1-F Ocean Signal MOB1 Beacon Unit Fitted DW-MOB/2-F Ocean Signal MOB2 AIS Beacon Unit Fitted DW-MAK-F UML Manual Conversion Kit available Fitted

CE approved

ISO 12402-3 150N Lifejacket ISO 12402-2 275N Lifejacket

ISO12401 Deck Harness

ISO 12402-6 - Special application lifejackets







FIDO FLOTATION VEST FOR DOGS

Keep your canine companion as safe as you are when in or around the water. Designed with the same precision and quality as our marine safety equipment, the Spinlock FIDO flotation vest provides buoyancy and comfort, allowing dogs to embrace adventures with confidence.

FEATURES

Lightweight foam flotation

3 sizes; extra small, small and medium

Convenient handle on the back of the lifejacket allows for easy lifting and retrieval of your dog from the water

Tailored with adjustable straps, can be adjusted to fit your dog comfortably, offering a secure and snug fit that allows for freedom of movement

Designed with your dog's comfort in mind, prevents chafing or discomfort during extended wear

Breathable construction ensures proper ventilation, keeping your dog cool and comfortable during offshore adventures







SIZE	GIRTH (CM)	NECK (CM)	LENGTH (CM)
XS	43-56	31-41	17
S	56-69	38-50	21
M	69-81	45-59	29

Model	Size	Appox Weight
DW-FD/XS	Extra Small	3-8kg
DW-FD/S	Small	8-15kg
DW-FD/M	Medium	15-40kg
Model	Description	
Model DW-FD/XS	Description FIDO, Dog Flotation Vest,	Extra Small
	•	
DW-FD/XS	FIDO, Dog Flotation Vest,	Small



FEATURES

Soft neck panels to reduce chafing

Easy attach and adjust buckle for security

Padded secure leg strap to hold the jacket in place

Simple zip access for easy donning

Whistle for alerting attention

High-volume buoyancy with a supporting collar ensures that children will be turned over and the head supported out of the water even if they are non-swimmers

NEMO: One junior size for children weighing 15-30kg. Please note, children's lifeackets are best fitted by weight

NEMO has grab handle on the top of the neck.

NEMO+ Two Junior Sizes Infant <15kg and Child 15-30kg. Please note, children's lifeackets are best fitted by weight

NEMO+ The harness point is positioned on the back to keep the safety line clear of the child, ensuring small hands stay safely out of

NEMO+ has a front hand-only grab handle for adults to lift the child to safety, cleverly designed to reduce any snagging risk





NEMO+

NEMO

DECKVEST **NEMO+** INFANT & CHILD LIFEJACKET



FRONT HANDLE

Front handle is a grabbing and lifting point only

BACK HARNESS

ISO12401 Certified rear harness attachment point. Back harness attachment point can be used in conjunction with a safety line

MODEL	SIZE	BUOYANCY	WEIGHT	CHEST
DW-CNMH/1	Infant	45N	<15kg	40-50cm
DW-CNMH/2	Child	60N	15kg - 30kg	45-60cm
DW-CNM/2	Child	60N	15kg - 30kg	45-60cm

Model	Descri	ption	
DW-CNMH/1	Deckve	Deckvest NEMO+ Lifejacket, Infant	
DW-CNMH/2	Deckve	Deckvest NEMO+ Lifejacket, Child	
DW-CNMH/2	Deckvest NEMO Lifejacket, Child		
UKCA and CE Approved			
ISO 12402-4 Lif	ioiookot	100N Lifejacket (NEMO)	

150N Lifejacket (NEMO+)

Deck Harness (NEMO+)

ISO 12402-3 Lifejacket

ISO 12401

DECKVEST **NEMO & NEMO+** INFANT & CHILD LIFEJACKET RANGE





















ISO 12402-3 150n lifejacket


(NEMO+)

INTEGRATED
DECK HARNESS
ISD 12401 DECK HARNESS
(NEMO+)





NEMO+







SINGLE

CROTCH

STRAP

COMFORTABLE FIXED BACK STRAP & COLOUR MATCH WEBBING

MANUAL ACTIVATION HANDLE & QUICK BURST ZIP





RE-ARMING










HIGHLY VISIBLE **RED LIFTING**



TARGET USERS

For serious Junior sailors who need the benefit of a comfortable automatic inflating Lifejacket and Harness

FEATURES

Junior 150N Category Lifejacket Harness (100N required buoyancy)

Weight range 20-50kgs

Compact and lightweight with form-fitting shape

Neoprene neck panel for added comfort

Soft loop harness attachment point

Lightweight easy adjust belt

Single Crotch Strap

Automatic inflation - UML Mk 5

Optional Lume-On™ bladder illumination lights

Optional Pylon™ 360 degree lifejacket light

Attachment for optional Pylon™ Light

Attachment for optional Sprayhood

Through Life Support (TLS) Registration extends product warranty to



SUN YELLOW

Model	Description
DW-CEN/APB	Deckvest Cento, Pacific Blue
DW-CEN/ASY	Deckvest Cento, Sun Yellow
Optional Fitting	
DW-SHD/100-F	Cento Sprayhood Fitted
DW-PYL/L1-F	Pylon™ lifejacket light Fitted
DW-LMN-F	Lume-On™ Bladder Illumination Lights Fitted
DW-MOB/1-F	Ocean Signal MOB1 Beacon Unit Fitted
DW-MOB/2-F	Ocean Signal MOB2 AIS Beacon Unit Fitted
DW-MAK-F	UML Manual Conversion Kit available
DW-LMN-F	Lume-On™ Fitted





UKCA and CE approved ISO12402-3 150N Lifejacket ISO12401 Deck Harness


ISO 12402-6 - Special application lifejackets

70 71









ALTO **BELT PACK** 75N WAIST-WORN FLOTATION AID

Designed for a range of watersports, the ALTO is a lightweight, compact, inflatable flotation device worn around the waist. Simple, discrete easy to use emergency inflation. Manually operated, the inflatable tube is released from the waist pack and then supports the user under the arms and around the chest. ALTO offers users such as SUP, fishermen and boaters, a simple and easy to use inflatable pack that feels invisible when worn.

FEATURES

Large 75N of emergency buoyancy

Compact and lightweight adjustable waist belt for a simple, close fit Can be worn on front or back

Manually activated Halkey Roberts firing head and 16g Cylinder



ALTO ISO VERSION PART CODES


Model	Description
DW-AT/M75	ALTO 75N Flotation Aid (Black)
DW-AT/M75/MR	ALTO 75N Flotation Aid (Mercury Red)
DW-AT/M75/FO	ALTO 75N Flotation Aid (Fluro Orange)
DW-AT/M75/CY	ALTO 75N Flotation Aid (Citrus Yellow)
DW-AT/M75/AB	ALTO 75N Flotation Aid (Atoll Blue)
Rearming Kit	
DW-RAK/75	ALTO rearming kit (2 x 16g CO2 & 2 x manual clips)
Optional Fitting	
DW-LMN-F	Lume-On™ Bladder Illumination Lights Fitted

UKCA and CE approved ISO12402-5 50N Buoyancy Aid ISO12402-6 Special application lifejackets









ALTO **BELT PACK** 75N WAIST-WORN FLOTATION AID







SLIM AND LIGHTWEIGHT DESIGN



ONE SIZE 60-145CM (27-57 INCH) WAIST



INFLATES ONLY WHEN YOU NEED IT TO, MANUALLY BY PULL-ING THE TOGGLE



INFLATES INTO A HORSE SHOE



SUPPORTS The USER AROUND THE CHEST WHEN INFLATED



ALTO THROW PACK & Storage Pouch For Mounting ON-DECK



INTEGRATES WITH FULLY WATERPROOF IPX7 RATED SPINLOCK WATERPROOF PACK RANGE



RE-ARMING KIT Includes 2 x co2 & 2 x clips (DW-RAK75)







INTEGRATES WITH LUME-ON™ LIFEJACKET



ILLUMINATION

LIGHTS

HALKEY ROBERTS OPERATING SYSTEM WITH 16g CO2 BOTTLE & MANUAL CLIP



SIT BACK & FLOAT OR TURN & SWIM TO SAFETY



ISO12402-5 50N BUOYANCY AID ISO12402–6 SPECIAL Purpose Buoyancy aid







VIVID

COLOUR



WORN AROUND

FRONT OR BACK

THE WAIST,

ALTO **THROW HOLDER** STORAGE POUCH FOR THE ALTO

WATERPROOF PACK RANGE FOR ALL YOUR ESSENTIALS

FEATURES

Storage pouch for the ALTO with multiple attachment options – allowing ALTO to be accessible as needed if not being worn

Multiple adjustable fitting options allows the pocket to be mounted in

ALTO can be thrown to casualties in the water if needed, ALTO will float when uninflated

Easy open lid – allows quick access to the ALTO when needed

Heavy duty materials protect the Alto from the environment

High Visibility colours for easy location

Model	Description
DW-TAH/FO	ALTO Holder, Orange







FEATURES

3 Sizes - Small, Medium, Large

Fully Waterproof - IPX7 Rated

Waterproof press closure

Opening belt loop attachment

Internal security loop

External tether point

Medium and Large packs include a window

Large pack - single pocket wraps over belt to form smaller pack

Universal back loop allows attachment to hard or soft mounts











Model	Description
DW-PW/1YL	Pack size 1 small, Yellow Lime
DW-PW/1BA	Pack size 1 small, Blue Azure
DW-PW/2YL	Pack size 2 medium, Yellow Lime
DW-PW/2BA	Pack size 2 medium, Blue Azure
DW-PW/3YL	Pack size 3 large, Yellow Lime
DW-PW/3BA	Pack size 3 large. Blue Azure

WATERPROOF PACK RANGE FOR ALL YOUR ESSENTIALS

ESSENTIALS PACK RANGE FOR ALL YOUR ESSENTIALS

Our pack range is designed to Integrate with our lifejacket range, but the versatile attachment systems allow them to be used for a wide range of applications - rail hanging, toestraps etc

CHEST PACK





Smallest pack - suitable for personal essentials Lightly padded with structured two way zip for easy access

Internal lanyard attachment and key clip for security

'Toggle Fits' all Deckvest Models in chest position, left hand side Fits to any belt with secure double fold hook and loop attachment

Self-draining

DW-PCC





DW-PCB



Mid size pack - suitable for daily essentials

Lightly padded with structured two way zip for easy access Internal lanyard attachmentand key clip for security

Clear panel window

Fits to any belt with secure double fold hook and loop attachment Self-draining







Larger size pack - suitable for daily essentials

Secure water bottle holder - includes 380ml bottle

Lightly padded with structured two way zip for easy access

Internal lanyard attachmentand key clip for security

Fits to any belt with secure double fold hook and loop attachment Self-draining

TOOL PACK

DW-PCS






Heavy duty soft tool bucket for carrying large items aloft Big enough for power tools, hammers and range of hand tools

Hard wearing PU coated fabric

3 large pockets

Internal pocket for small items

Lash points for tool security







EXPLORER

100% WATERPROOF PACK RANGE

EXPLORER NEW 100% WATERPROOF PACK RANGE

35 LITRE 100% WATERPROOF ROLL TOP BAG



Waterproof roll top backpack

35 litre capacity

PVC free waterproof fabric

Sternum strap

Side mesh water bottle pocket

External essentials zipped pocket

Elasticated bungee stash

Additional attachment points on side

Multiple ways to close the top opening

2 LITRE 100% WATERPROOF WAIST-WORN BAG





Super Versatile 100% waterproof belt storage pack with easy to use airtight/watertight zipper

Rated to IPX7 - fully waterproof up to 1 metre

2 litre capacity

PVC free waterproof fabric

Made with TRU®ZIP waterproof and dustproof self-healing zipper

Internal mesh pocket and lanyard

Ideal to use with beacons such as AIS MOBI, PLB and PLB3

Large font panel can be easily branded to make custom products for teams, events or

Model	Description
DW-PBW/2CY DW-PBW/35AB	Explorer, 2L, Waterproof, Citrus Yellow Explorer, 35L, Waterproof, Atlantic Blue
Size	Description
2 Litre	120 H x 355 W x 60 D mm











27 LITRE DECK BAG



Deck pack for day adventures

27 litre capacity

Heavy duty, for lifetime durability, with nylon ripstop fabrics

Breathable mesh back panel

Sternum strap for added security

Side mesh water bottle pocket

External attachment straps

External essentials zipped pocket

Internal laptop and sleeve pockets

Internal zipped pocket

Can be easily be custom branded for teams, events and organisations

55 LITRE DUFFLE BAG



Tough, versatile duffle bag

55 Litre capacity

Heavy duty nylon ripstop fabrics

Large webbing strap handles

Removable backpack straps

4 x side carry/grab handles

External essentials zipped pocket

Large internal zipped mesh pocket

Meets many cabin bag guidelines - check airline

100 LITRE KIT BAG



DW-PBS/100PB

Tough, supersized kit bag
100 Litre capacity
Heavy duty nylon ripstop fabrics
Large webbing strap handles
Side carry/grab handles
External essentials zipped pocket
Large internal zipped mesh pocket

Model Description

DW-PBS/27PB Venture 27L, Deck Pack, Pacific Blue

DW-PBS/55PB Venture 55L, Duffle Bag, Pacific Blue

Venture 100L, Kit Bag, Pacific Blue

Size	Description
27 Litre	460 H x 300 W x 150 D mm
55 Litre	550 H x 350 W x 250 D mm (Cabin compliant, most airlines)
100 Litre	750 H x 350 W x 380 D mm



WING & FOIL 50N HIGH AGILITY FLOTATION PFD

TARGET USERS

Ideal for dinghies, keelboats, RIBs and watersport users

FEATURES

50N buoyancy

Low profile with low snag body fit system

Tapered high cut for action and mobility

Front (FOIL) and Side (WING) zip models

Articulated back panelling (FOIL)

Double front pocket for additional security

Dry coated elastic side panels to reduce water absorption

Available in sizes S, M, L & XL

WING available in XS

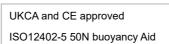






Cobalt Blue (CB)

Mercury Red (MR)





COLOUR	BLACK GRAPHITE		COBALT BLUE	MERCURY RED
MODEL SIZE	WING PFD SIDE ZIP	FOIL PFD FRONT ZIP	WING PFD SIDE ZIP	WING PFD SIDE ZIP
xs	DW-BA/SBG	-	DW-BA/SCB	DW-BA/SMR
S	DW-BA/S1BG	DW-BA/F1BG	DW-BA/S1CB	DW-BA/S1MR
M	DW-BA/S2BG	DW-BA/F2BG	DW-BA/S2CB	DW-BA/S2MR
L	DW-BA/S3BG	DW-BA/F3BG	DW-BA/S3CB	DW-BA/S3MR
XL	DW-BA/S4BG	DW-BA/F4BG	DW-BA/S4CB	DW-BA/S4MR

UNIQUE AWARD-WINNING LIFEJACKET ILLUMINATION

ALS MOB BEACON INTEGRATED AIS MOB

FEATURES

Ocean Signal MOB1 and MOB2 AIS MOB beacons. Features differ between units. Full details at www. oceansignal. com

MOB2 (2025) Class M Compliant - Europe

MOB1 - Rest of World

Device is designed to be integrated and installed ready to use in your Deckvest lifejacket and assist in Man Overboard recovery.

Spinlock compatibility: MOB1/MOB2

Deckvest 6D, VITO, LITE, LITE+, CENTO, DURO, DURO+, SOLAS, SOLAS+

NOTE:

Other MOB AIS devices can be integrated with lifejackets, see website for compatibility.

WWW.SPINLOCK.CO.UK/PLD







Model	Description
DW-MOB/1-F	Ocean Signal MOB1 Beacon Unit Fitted
DW-MOB/2-F	Ocean Signal MOB2 AIS Beacon Unit Fitted

LUME-ON™ LIFEJACKET BLADDER ILLUMINATION

FEATURES

2 flashing LED Lights (pair) illuminate the inflated lifejacket bladder to increase visibility and aid location

Water activated - waterproof (IP68)

Uses the inflated lifejacket bladder as diffuser to increase visibility

Compact design

Attaches and integrates only in lifejackets with separate bladder and cover construction. Sticks directly to underside of inflatable chamber

Retail packaged as a pair of self adhesive lights

Standard feature on Deckvest 6D and Vito

Multiple award winning product, including DAME design award 2015









Model	Description
DW-LMN	Lume-On™ - Lifejacket Bladder Illumination x 2

OCEAN SIGNAL PLB3 personal locator beacon with ais, rls & nfc mobile connectivity

The Ocean Signal PLB device is approved for use in the Spinlock lifejackets

FEATURES

Automatic Identification System (AIS) functionality, Return Link Service (RLS) technology, and Near Field Communication (NFC) capabilities in one 406 MHz Personal Locator Beacon (PLB)

Transmit your distress signal to COSPAS-SARSAT and nearby vessels, ensuring a swift and accurate rescue.

Spinlock Compatibility: Integrate the PLB3 with Spinlock's DURO SOLAS and DURO SOLAS+.

Full details at www.oceansignal.com

Spinlock Lifejacets models are certified to be fitted with a number of differnent Emergnecy beacons Check online for current list of models and compatible beacon



Model	Description
DW-PLB/3	Ocean Signal PLB3 AIS Personal Locator Beacon

PYLON™ THE ONLY LIFEJACKET LIGHT WITH ALL ROUND VISIBILITY

FEATURES

High visibility LED light

Compact, easily attachable lifejacket light

Latest SOLAS MED and USCG Approvals

Raised 23cm antenna light significantly improves 360° visibility

Retrofits to other inflatable lifejackets with included hook and loop strap

UK Merchant Shipping (Marine Equipment) Regulations 2016


Water activated with on/off switch

Marine Equipment Directive

5 year shelf life

Approvals

Exclusive to Spinlock





Model	Description
DW-PY/L1	1 Single retail unit
DW-PY/OEMBOX	PYLON Light - 24 units OEM (includes mounting band)

SAFETY LINE **CUTTER** FOR CUTTUNG SAFETY LINE IN AN ENERGENCY

FEATURES

Fast emergency escape accessory for severing a safety line under

With a guarded razor edge and stowed in a simple pouch worn on a lifejacket harness, the cutter is designed for severing safety lines under load

A/402 stainless steel blade, wax covered for protection

Provides the best protection against the risk of a safety line becoming unreleasable under load

By providing a reliable 'means of disconnection' anyone wearing the cutter satisfies ISAF and ORC recommendations, for all types of safety lines and all clips





Model	Description	
DW-CTR	Safety Line Cutter	

PERFORMANCE **KNEEPADS** LOW PROFILE IMPACT PROTECTION

FEATURES

Slim and low profile design for ultimate long term comfort

High flex panelling - moves with the leg and knee to ensure the knee pad stays in place

High stretch, soft touch moulded foam provides patella support and protection

Extra tough 'Tatex' construction moulded outer fabric protection

Low volume back panelling prevents bulking

Available in 3 sizes: S, M and L

Extra grip - Sticky rubber compound increases grip in all conditions



Model Description DW-KPD/1 Kneepads - Small (pair) DW-KPD/2 Kneepads - Medium (pair) DW-KPD/3 Kneepads - Large (pair)

PERFORMANCE **SAFETY LINES** ULTRA-LIGHTWEIGHT SAFETY LINES

FEATURES

Lighter and more compact than conventional safety lines

Easy to use lightweight clip with wide opening gate

Webbing 'Dry Coated' to reduce water absorption and stay lighter for

Overload Indicator

DW-STR/03/C and DW-STR/3L are both compliant with section 5.02.2 of the World Sailing/ORC Offshore Special Regulations: ALL crew members to have a tether with 3 points of attachment, for category 0, 1, 2 & 3 races

World Sailing / ORC compliant

For users at least 16 years of age and 50kg+

UKCA and CE Approved ISO12401 UIAA 121 Approved



DW-STR/1L/C

1 CLIP & 1 LINK SAFETY LINE (1 METER LENGTH)



1 CLIP & 1 LINK ELASTICATED PERFORMANCE SAFETY LINE



2 CLIP ELASTICATED PERFORMANCE SAFETY LINE

DW-STR/3L/C



2 CLIP & 1 LINK ELASTICATED PERFORMANCE SAFETY LINE

DW-STR/03/C



3 CLIP ELASTICATED PERFORMANCE SAFETY LINE

WARNING: THE SAFETY LINE HOOK MUST BE FREE TO ROTATE TO ALIGN WITH THE LOAD, LATERAL LOADING OF

THE HOOK MUST BE AVOIDED





DECK PRO REVOLUTIONARY DECK SAFETY HARNESS

FEATURES

Ultra lightweight and comfortable design

Easy to fit with quick adjust 'double back' twin buckles in marine grade stainless steel

Soft loop tether attachment in high tensile webbing

Shoulder straps shaped towards the centre of the chest, for exceptional comfort and freedom of movement

'S' Cutter accessory pocket

Chest size adjustment 72-128cm (29-49")



UKCA and CE approved ISO 12401

Model	Description
DW-DPH	Deck Pro



FEATURES

MAST PRO NEXT GENERATION MAST HARNESS













MARINE GRADE STAINLESS STEEL 'DOUBLE BACK' BUCKLES

STRUCTURED WAIST BELT SPREADS THE LOAD EVENLY FOR COMFORT WITH REDUCED BULK

DESIGNED FOR USE IN THE MARINE ENVIRONMENT

TRIPPING SPIKE POCKET ACCESSIBLE FROM BOTH SIDES













Re-engineered for improved comfort

Extremely lightweight minimal design

Super slim, structured waist belt spreads the load evenly over its full width, for comfort with reduced bulk

Unique Ratchet-Fit™ adjustment on leg straps for a secure, easy fit

Marine grade stainless steel 'double-back' buckles

Tripping spike pocket - accessible from both sides

User replaceable leg strap elastics

Tool attachment points

Spinlock FID tripping spike available

Compatible with Tool Pack





Cobalt Blue

UKCA and CE approved 0120 Type C - EN12277

Model

Description

DW-MPH

Mast Pro Harness

INTEGRATES USER SUPER WIDE LEG RATCHET-FIT™ WITH HEAVY REPLACEABLE STRAPS FOR ADDED ADUSTMENT ON LEG TOOL ATTACHMENT DUTY, SOFT TOOL LEG STRAP COMFORT AND LUMBAR STRAPS FOR A ELASTICS SUPPORT POINTS PACK SECURE, EASY FIT

TOOL PACK HEAVY DUTY SOFT TOOL BUCKET

Heavy duty soft tool bucket for carrying large items aloft

Designed to work in conjunction with the Spinlock Mast Pro

Large enough for power tools, hammers, and range of hand tools

Hard-wearing PU coated fabric

Internal pocket for small items

Lash points for tool security

Light coloured lining aids visibility of contents



Model	Description	
DW-PCT	Tool Pack	

Tool Pack





DECKVEST LITE USCG ULTRA-LIGHTWEIGHT 160N AUTOMATIC LIFEJACKET

FEATURES

Clean, contemporary design

Designed for the perfect fit - every time

Lightweight low profile design

Durable honeycomb ripstop cover fabric

160N (36lbs) buoyancy

One size

Webbing end tidy

Single crotch strap with recessed clip reduces risk of snagging

Muted highly reflective panel detail

Clipping area for PLB / VHF

Attachment point for optional sprayhood

Attachment point for Chest Pack

Attachment point for kill cord or VHF leash

Window for checking firing head status

Neoprene neck panel for added comfort

Optional Lume-On™ bladder illumination lights

Optional Pylon™ 360 degree lifejacket light





Part No.	Description
DW-LCG/R	Deckvest LITE USCG, Black
DW-LCG/RPB	Deckvest LITE USCG, Pacific Blue
DW-LCG/RRW	Deckvest LITE USCG_Bleach White

Approvals

UL 1180 Approved TYPE II USCG PFD

optional ritting	
DW-SHD/170-F	Sprayhood LITE Fitted
DW-PYL/L1-F	Pylon™ SOLAS approved lifejacket light Fitted
DW-LMN-F	Lume-On™ Bladder illumination lights Fitted
DW-MOB/1-F	Ocean Signal MOB1 Beacon Unit Fitted
DW-MOB/2-F	Ocean Signal MOB2 AIS Beacon Unit Fitted
DW-RAR/33G	Re-arming kit for Deckvest LITE USCG 170N









DECKVEST LITE & LITE+ USCG ULTRA-LIGHTWEIGHT 160N AUTOMATIC LIFEJACKET

DECKVEST LITE+ USCG ULTRA-LIGHTWEIGHT 160N AUTOMATIC LIFEJACKET





MOB2

UNIT

OPTIONAL ! PYLON™

LIFEJACKET

LIGHT





HOOD



CONVERSION

AVAILABLE

: KIT



LUME-ON™ LIFEJACKET DECK ILLUMINATION HARNESS & LIGHTS FITTED METAL AS STANDARD BUCKLE





RECESSED BELT CLIP

VISIBLE **RED LIFTING** STRAP







3 COLOURS (LITE+ BLACK ONLY)





PRO 1F®







RECESSED



INDICATOR

WINDOW &



FEATURES

USCG Approved, Deck Harness version of the popular Deckvest LITE

Lifejacket Harness with soft loop safety line clipping point

160N (36lbs) buoyancy

Fitted with Lume-OnTM bladder illumination lights

Optional Pylon™ 360 degree lifejacket light

Quick and easy to use anodised buckle

Designed for the perfect fit - every time

Lightweight low profile design

Durable honeycomb ripstop cover fabric

Halkey Roberts Hydro 1F Automatic inflator

One size

Window for checking firing head status

Single crotch strap with recessed clip reduces risk of snagging

Clipping area for PLB / VHF

Attachment point for optional Sprayhood

Attachment points for optional Chest Pack

Attachment point for kill cord or VHF leash

Webbing end tidy

Through Life Support (TLS) Registration extends product warranty to 5 years





Part No. Description DW-LCGH/R Deckvest LITE+ USCG Lifejacket Harness, Black

Approvals

UL 1180 Approved

TYPE II USCG PFD Meets ISO 12401 Deck safety harness standard TYPE V with TYPE II Performance

Optional Fitting

DW-SHD/170-F Sprayhood LITE Fitted DW-PYL/L1-F Pylon™ SOLAS approved lifejacket light Fitted DW-MOB/1-F Ocean Signal MOB1 Beacon Unit Fitted DW-MOB/2-F Ocean Signal MOB2 AIS Beacon Unit Fitted



Inlcudes Spinlocks revolutionary Lume-On™ bladder illumination as standard







Soft neck panels to reduce chafing

Easy attach and adjust buckle for security

Padded secure leg strap to hold the jacket in place

Simple zip access for easy donning

Whistle for alerting attention

High-volume buoyancy with a supporting collar ensures that children will be turned over and the head supported out of the water even if they are non-swimmers

NEMO: One junior size for children weighing 15-30kg. Please note, children's lifeackets are best fitted by weight

NEMO has grab handle on the top of the neck

NEMO+ Two Junior Sizes Infant <15kg and Child 15-30kg. Please note, children's lifeackets are best fitted by weight

NEMO+ The harness point is positioned on the back to keep the safety line clear of the child, ensuring small hands stay safely out of

NEMO+ has a front hand-only grab handle for adults to lift the child to safety, cleverly designed to reduce any snagging risk





NEMO+

NEMO

DECKVEST **NEMO+** INFANT & CHILD LIFEJACKET



FRONT HANDLE

Front handle is a grabbing and lifting point only

BACK HARNESS

ISO12401 Certified rear harness attachment point. Back harness attachment point can be used in conjunction with a safety line

MODEL	SIZE	BUOYANCY	WEIGHT	CHEST
DW-CNMUH/1	Infant	45N	<15kg	40-50cm
DW-CNMUH/2	Child	60N	15kg - 30kg	45-50cm
DW-CNMU/2	Child	60N	15kg - 30kg	45-60cm


Model	Description
DW-CNMUH/1	Deckvest NEMO+ USCG 150N Lifejacket, Infant
DW-CNMUH/2	Deckvest NEMO+ USCG 150N Lifejacket, Child
DW-CNMU/2	Deckvest NEMO USCG 150N Lifejacket, Child

USCG and Transport Canada Approved UL 12402-5 - 70N Lifejacket (NEMO)

UL 12402-4 - 100N Lifejacket (NEMO+)

ISO 12401 Deck Harness (NEMO+)





ALTO **BELT PACK** 75N WAIST-WORN FLOTATION AID



Designed for a range of watersports, the ALTO is a lightweight, compact, inflatable flotation device worn around the waist. Simple, discrete easy to use emergency inflation. Manually operated, the inflatable tube is released from the waist pack and then supports the user under the arms and around the chest. ALTO offers users such as SUP, fishermen and boaters, a simple and easy to use inflatable pack that feels invisible when worn.

FEATURES

Large 75N of emergency buoyancy

Compact and lightweight adjustable waist belt for a simple, close fit

Can be worn on front or back

Manually activated Halkey Roberts firing head and 16g Cylinder




Model	Description
DW-ATU/M75	ALTO USCG 75N Flotation Aid (Black)
DW-ATU/M75/MR	ALTO USCG 75N Flotation Aid (Mercury Red)
DW-ATU/M75/FO	ALTO USCG 75N Flotation Aid (Fluro Orange)
DW-ATU/M75/CY	ALTO USCG 75N Flotation Aid (Citrus Yellow)
DW-ATU/M75/AB	ALTO USCG 75N Flotation Aid (Atoll Blue)

Rearming Kit	
DW-RAK/75	ALTO rearming kit (2 x 16g CO2 & 2 x manual clips)
Optional Fitting	
DW-LMN-F	Lume-On™ Bladder Illumination Lights Fitted

USCG and Transport Canada Approved UL 12402-5 – 70N Buoyancy Aid











PRO-TECH HEAVY DUTY PROTECTIVE COVER

Heavy duty coated polyester cover for Spinlock Lifejackets. For use in dirty work operations like painting / jet washing: provides a resistant barrier where contaminants such as paint, oils and chemicals can quickly damage a lifejacket.

TARGET USERS

Commercial marine users who need to prolong the life of a lifejacket

FEATURES

Heavy duty cover for Spinlock Lifejackets

Provides some protection against sharps which can compromise lifejacket bladders

Designed to integrate with the DURO and DURO SOLAS lifejackets


Offers a low cost solution to prolong lifejacket life



Model Description

DW-TEC

Pro-Tech Heavy Duty Protective Cover



DURO SOLAS SOLAS APPROVED 275N TWIN CHAMBER LIFEJACKET

Our popular DURO SOLAS 275N lifejacket has been engineered for demanding use and conditions with a heavy-duty, durable outer cover. An improved buckle system ensures easy donning, ultimate comfort

FEATURES

Heavy duty outer cover

UK Merchant Shipping (Marine Equipment Regulations 2016) Red

Approval to latest 2010 SOLAS standard

275N (62 lbs) Buoyancy twin chamber lifejacket

Structured shape and body for ultimate comfort and agility

Single Belt adjustment with single crotch strap

Compatible with most fall-arrest harness models

VHF clipping point on shoulder

Twin automatic inflation: UML Mk5, 2 x 60g CO2 cylinders

Unique bladder shape lifts and supports body higher when in water

Pylon™ SOLAS Approved life jacket light included

Designed to be worn for extended periods of time in conjunction with

other kit

Heavy duty zip closure with protective covers

Floating 'Buddy Line'

Logo printing available

Window pocket for ID/asset tracking

OPTIONAL FITTING

- Lume-On™ Bladder Illumination Lights
- Sprayhood
- AIS MOB1 & MOB2 Beacon Unit
- Pro-Tech Protective Cover
- Chest Pack



Model	Description
DW-SLS/A	DURO SOLAS Twin Chamber 275N lifejacket
Optional Fitting	
DW-SHD/SLS-F	SOLAS 275N Sprayhood Fitted
DW-LMN-F	Lume-On™ Bladder Illumination Lights Fitted
DW-MOB/1-F	Ocean Signal MOB1 Beacon Unit Fitted
DW-MOB/2-F	Ocean Signal MOB2 AIS Beacon Unit Fitted

UKCA

CE Approved

2010 SOLAS MSC200 (80)

ISO12402-2 275N Lifejacket

ISO 12402-6 Special application lifekjackets

DURO SOLAS & DURO SOLAS+SOLAS APPROVED 275N TWIN CHAMBER LIFEJACKET



PYLON™ Lifejacket

LIGHT FITTED



SPRAY HOOD





INTEGRATES WITH MOST FALL ARREST Harnesses

MANUAL ACTIVATION HANDLES



EXTRA DURABLE COVER MATERIALS



VISIBLE RED LIFTING







LUME-ON™ LIFEJACKET ILLUMINATION

COMPATIBLE WITH PRO-TECH Protective cover











2 x MK5

FIRING





FRONT OPENING



COVERED QUICK-BURST







38MM WIDE CROTCH STRAP











NEW SOLAS+ WITH DECK HARNESS





DURO SOLAS + SOLAS APPROVED 275N TWIN CHAMBER LIFEJACKET WITH DECK HARNESS

Our popular DURO SOLAS 275N lifejacket has been engineered for demanding use and conditions with a heavy-duty, durable outer cover. The DURO SOLAS+ features an approved deck harness with rear attachment option. An improved buckle system ensures easy donning, ultimate comfort and fit. With a unique rear harness attachment point option to reduce the interference of the safety line in work situations

FEATURES

Approval to latest 2010 SOLAS standard

UK Merchant Shipping (Marine Equipment Regulations 2016) Red

275N (62 lbs) Buoyancy twin chamber lifejacket

Integrated ISO 12401 Deck Harness

Structured shape and body for ultimate comfort and agility

Compatible with most fall-arrest harness models

Extra wide single crotch strap for ease of use

Soft loop deck harness for Safety Line attachment

Optional Rear Harness attachment point moves harnessing point to the back of the jacket

VHF Clipping point on Shoulder

Twin automatic inflation: UML Mk5, 2 x 60g CO2 cylinders

Unique bladder shape lifts and supports body higher when in water

Pylon™ SOLAS approved life jacket light included

Designed to be worn for extended periods of time in conjunction with other kit

Heavy duty zip closure with protective covers

Floating 'Buddy Line'

Logo printing available

Window pocket for ID/asset tracking



Model	Description
DW-SLH/A	DURO SOLAS Twin Chamber 275N lifejacket
Optional Fitting	
DW-SHD/SLS-F	SOLAS 275N Sprayhood Fitted
DW-LMN-F	Lume-On™ Bladder Illumination Lights Fitted
DW-MOB/1-F	Ocean Signal MOB1 Beacon Unit Fitted
DW-MOB/2-F	Ocean Signal MOB2 AIS Beacon Unit Fitted

Rear harness attachment point fitted

LATEST SOLAS APPROVAL

UKCA

CE Approved

ISO 12402-2 275N Lifejacket

ISO 12402-6 Special application lifejackets

ISO 12401 Deck Harness (front and rear option)

2010 SOLAS MSC200 (80)

UK Merchant Shipping (Marine Equipment Regulations 2016) Red Ensign

111 110

DW-RHA/F



DURO COMPACT, FRONT OPENING 170N & 275N LIFEJACKET

TARGET USERS

Suitable option for all industrial users including SAR, Fishing, Construction, Canal and Barge, Tug and Work Boat

FEATURES

Designed to withstand the demands of tough environments

170N and 275N Versions (38lbs and 62lbs) buoyancy

Extra durable cover materials for a long life

Lightweight, low profile, compact design with easy side donning

Straps with soft rear moulding reduces twisting and aids adjustment

Double crotch strap with recessed clip reduces risk of snagging

Attachment webbing point for VHF on shoulder

Clear pocket for identification card

Branded printing available

Attachment point for optional sprayhood (see page 90-91)

Attachment point for optional Chest Pack (see page 86)

Attachment for kill cord or VHF leash

Automatic Inflation - UML Pro Sensor Elite as standard with clear indicator status window

INFLATION SYSTEM

Fitted with Pro Sensor ELITE as Standard but can be specified with UML MK5 if required







Model	Description
DW-LTDFC/A170	Deckvest DURO Front Closing 170N Black
DW-LTDFC/A275	Deckvest DURO Front Closing 275N Black
DW-LTDFC/ A275FO	Deckvest DURO 275N Front Closing Fluro Orange
DW-MOB/1-F	Ocean Signal MOB1 Unit Fitted
DW-MOB/2-F	Ocean Signal MOB2 AIS Beacon Unit Fitted
DW-PY/L1-F	Pylon Lifejacket Light Fitted
DW-LMN-F	Lume-On $^{\text{TM}}$ Lifejacket Bladder Illumination x 2 Fitted
DW-SHD/170-F	Deckvest DURO Sprayhood Fitted, 170N
DW-SHD/275-F	Deckvest DURO Sprayhood Fitted, 275N
DW-TEC-F	Pro-Tech Protective Cover Fitted


UKCA

CE Approved

ISO 12402-3 - 150N Lifejacket

ISO 12402-2 - 275N Lifejacket

ISO 12402-6 - Special application lifejackets



of the innovative Harness Release System for emergencies

Based on our Deckvest 6D, the new DURO+ offers commercial

FEATURES

Designed to withstand the demands of tough environments

275N (62lbs) buoyancy

Extra durable cover materials for a long life

Low profile, compact design

Chest and back adjustment for easy fit every time

VHF clipping point on shoulder

One size

Single crotch strap with recessed clip reduces risk of snagging

Cover window for CO2 Cylinder & Firing Head visual status

ID and Asset Track Pocket

Now available with optional Harness Release System (HRS)

Optional Rear Harness Attachment

Manual-Only version available in mid 2025 (DW-LTDH/M275)



AIS MOB1 UNIT	OPTIONAL PYLON™ LIFEJACKET LIGHT	SPRAY HOOD	EXTRA-DURABLE COVER MATERIALS	BACK ADJUSTMENT POINT	MANUAL ACTIVATION HANDLE
CHES ATTAIN POIN	T PACK CHMENT TS		Ĵ		
QUIC BURS INDII WINN	ST ZIP & Cator				
HIGH VISIE RED STRA	BLE Lifting				
LUME-ON'" Lifejacket Illumination Lights fitted	ORAL INFLATION TUBE & WHISTLE	ID / ASSET Track Pocket	PRO Sensor Elite Firing Head	SOFT LOOP Deck Harness attachment point	38MM EXTRA WIDE CROTCH STRAP

Model	Description
DW-LTDH/A275	DURO+ 275N lifejacket
Optional Fitting	
DW-SHD/275-F	Sprayhood for 275N Deckvest 5D, Duro
DW-PYL/L1-F	Pylon™ Lifejacket light Fitted
DW-LMN-F	Lume-On™ Bladder Illumination Lights Fitted
DW-MOB/1-F	Ocean Signal MOB1 Unit Fitted
DW-MOB/1-F	Ocean Signal MOB2 AIS Beacon Unit Fitted
DW-RHA-F	Rear harness attachment point fitted

Safety Line Cutter

CE Approved ISO12402-2 275N Lifejacket ISO12401 Deck Harness (front and rear option)

115

DW-CTR

UPGRADES & SPARES FOR PROTECT

PRODUCT	CODE	DESCRIPTION	INCLUDES
ALTO ISO and USCG/TC	DW-RAK/75	RE-ARMING KIT ALTO 75N	2 x 16g cylinders and 2 x clips
CENTO	DW-RAK/100	RE-ARMING KIT DECKVEST CENTO 100N	UML Firing head and 20g cylinder for Deckvest CENTO
LITE, LITE+, DURO 170N, Deckvest 5D (Pre-October 2018)	DW-RAK	RE-ARMING KIT PRO SENSOR 170N	UML MK5 Firing head and 33g cylinder
DURO 275N, DURO+, DURO SOLAS, DURO SOLAS+	DW-RAK/275	RE-ARMING KIT PRO SENSOR 275N	UML MK5 cylinders and firing caps and 60g cylinder. Please note for Deckvest SOLAS and SOLAS+: 2 x 60g cylinders may be required
Deckvest 5D 170N (2018 onwards) Deckvest 6D 170N	DW-RAK/E170	RE-ARMING KIT PRO SENSOR ELITE 170N	UML Elite Firing head and 33g cylinder
Deckvest 5D 275N (2018 onwards) Deckvest 6D 275N	DW-RAK/E275	RE-ARMING KIT PRO SENSOR ELITE 275N	UML Elite Firing head and 60g cylinder
USCG Deckvest LITE and USCG LITE+	DW-RAR/33G	RE-ARMING KIT HALKEY ROBERTS 170N	Halkey Roberts Bobbin and 33g Cylinder
Deckvest VITO 170N	DW-RAH/V170	RE-ARMING KIT VITO HAMMAR 170N	33g Cylinder with backing plate, HAMMAR activation head, Manual handle for VITO 170N (140mm) and rearming key CO2 cylinder, activation head and manual handle for Hammar® Hydrostatic
Deckvest VITO 275N	DW-RAH/V275	RE-ARMING KIT VITO HAMMAR 275N	60g Cylinder with backing plate, HAMMAR activation head, Manual handle for VITO 275N (250mm) and rearming key
Deckvest 5D HAMMAR (Pre-2018)	DW-RAH/150	RE-ARMING KIT HAMMAR 170N	33g Cylinder with backing plate, HAMMAR activation head, Manual handle for Deckvest 170N (230mm) and rearming key
Deckvest 5D HAMMAR (Pre-2018)	DW-RAH/275	RE-ARMING KIT HAMMAR 275N	60g Cylinder with backing plate, HAMMAR activation head, Manual handle for Deckvest 275N (300mm) and rearming key
Deckvest 6D	DW-UMLE	FIRING HEAD PRO SENSOR ELITE FROM 2018 ONWARDS	UML Pro Sensor ELITE firing head only
Deckvest LITE, LITE+, CENTO	DW-UML5	FIRING HEAD PRO SENSOR & MK5	UML Mk5i Firing head only
Deskvest CENTO	DW-CYD20	CO2 CYLINDER ONLY 20G	20g cylinder only
Deckvest 5D, 6D, LITE, LITE+, DURO, VITO	DW-CYD33	CO2 CYLINDER ONLY 33G	33g cylinder for 170N lifejackets
Deckvest 5D, 6D, VITO, LITE+ DURO, DURO+, DURO SOLAS, DURO SOLAS+	DW-CYD60	CO2 CYLINDER ONLY 60G	60g cylinder for 275N lifejackets
Deckvest 5D (pre-2018) LITE, LITE+	DW-MAK	MANUAL CONVERSION KIT	Contains a blanking cap and manual tag for converting inflation systems to manual from automatic
Deckvest 5D, 6D (post-2018)	DW-MAK/E	MANUAL CONVERSION KIT PRO SENSOR ELITE	Contains a blanking cap and manual tag for converting UML Elite inflation systems to manual from automatic
Dekvest CENTO	DW-SHD/100	SPRAYHOOD DECKVEST CENTO	Sprayhood for CENTO
170N 5D, 6D, LITE, LITE+, DURO 170N	DW-SHD/170	SPRAYHOOD 170N	Sprayhood for 170N 5D, 6D, LITE, LITE+, DURO
Deckvest Range	DW/MOB/Release Kit	Spinlock MOB1Activation release Kit	May be required when retro fitting a MOB1 or MOB2 to a Spinlock Lifejacket

UPGRADES & SPARES FOR PROTECT

PRODUCT	CODE	DESCRIPTION	INCLUDES
5D 275N, 6D 275N, DURO 275N, DURO+	DW-SHD/275	SPRAYHOOD 275N	Sprayhood for 275N 6D, 5D, DURO, DURO+
Deckvest VITO 170N	DW-SHD/170/VT	SPRAYHOOD DECKVEST VITO 170N	Sprayhood for Deckvest VITO 170N
Deckvest VITO 275N	DW-SHD/275/VT	SPRAYHOOD DECKVEST VITO 275N	Sprayhood for Deckvest VITO 275N
DURO SOLAS, DURO SOLAS+	DW-SHD/SLS	SPRAYHOOD DURO SOLAS	Sprayhood for DURO SOLAS and DURO SOLAS+
Deckvest 5D Size 2 2014 onwards, DURO, Pre 2018 DURO SOLAS	DW-DTS/5D2	CROTCH STRAPS	Legstraps for Deckvest 5D, DURO, Size 2, Pre 2018 DURO SOLAS
Deckvest 5D Size 3 2014 onwards	DW-DTS/5D3	CROTCH STRAPS	Legstraps for Deckvest 5D Size 3 2014 onwards
2012 onwards	DW-DTS/L	CROTCH STRAPS	Crotch strap
Deckvest 2007-2008	2007-2008 SG	CROTCH STRAPS	
Can be retrofitted to all Deckvest models and most other brands of lifejacket	DW-LMN	LUME-ON	Lifejacket bladder illumination lights supplied fitted as standard to Deckvest VITO and 6D and Deckvest LITE USCG
Can be retrofitted to Deckvest lifejackets and most other brands of lifejacket	DW-PY/L1	PYLON LIGHT	Compact lifejacket light for complete all- round visibility. Supplied fitted as standard to Deckvest VITO, 6D and Deckvest SOLAS
6D, VITO, LITE+, CENTO, USCG LITE+, DURO+, SOLAS+	DW-CTR	SAFETY LINE CUTTER	Fast escape accessory for cutting a safety line under load 420 stainless steel blade - wax covered for protection Meets ISAF and ORC recommendations Provides the best protection against the risk of safety line clips becoming unreleasable
MAST-PRO HARNESS	DW-FID	TRIPPING SPIKE	Improved design with shackle key for sizes 5-14mm Sized for snap shackles up to Tylaska T20 Machined in hard anodised alloy Knurled hand grip designed for safe control at high loads Lanyard attachment hole. Shackle pin key slot
6D, SOLAS, SOLAS+, DURO Post-2022 and VITO	DW-BKL38	Male crotch strap clip	

LIFEJACKET INFLATION SYSTEMS

Pro Sensor ELITE inflator

UML PRO SENSOR ELITE INFLATOR FOR DECKVEST 6D 170N / 275N, DURO & DURO+

The Pro Sensor Elite® Automatic Inflator replaced the Pro Sensor® Automatic Inflator late in 2018: 13mm shorter and 4 grams lighter than the original Pro Sensor® Automatic Inflator. ProSensor Elite units have a Green/Red indicator for the cylinder and auto cartridge

All UML systems use a compressed paper capsule that dissolves in water releasing a spring to puncture the gas cylinder

UML Elite auto caps will not fit other UML units, UML Elite firing cap must be used



LIMI Mk5 Inflator

UML MK5 AUTOMATIC INFLATOR FOR DECKVEST LITE, LITE+, CENTO & SOLAS

The cap is designed so that only water flowing upwards through the unit will cause it to activate

Water, spray and rain running downwards will not cause activation

Benefits

Very reliable

Easy to check and re-arm

3 year replacement date printed on firing cap

UML Rearming kits are inexpensive and stocked by most marine stores

Easy to convert to 'manual firing' only



Halkey Roberts Inflator

HALKEY ROBERTS HYDRO 1F AUTOMATIC INFLATOR FOR DECKVEST LITE AND LITE+ ONLA

Benefits

Very reliable

Easy to check and re-arm

Splash and humidity resistant

Rearming kits are inexpensive and stocked by most marine stores



Hammar MA1 Inflator

HAMMAR® INFLATOR HEAD FOR DECKVEST VITO

The Hammar system is activated by water pressure and will not inflate until the cap is approximately 10cm under water

Benefits

Will not inflate accidently in very wet conditions

Cylinder is glued to firing head so will not work loose

Cylinder is contained inside the bladder so will not corrode

Single indicator clearly shows if unit is armed

5 year expiry date printed on firing head

PROTECT SIZE GUIDES & WEIGHTS

PAGE	PRODUCT	WEIGHT
54	Deckvest 6D 170N	1300g (2lb 9oz)
54	Deckvest 6D 275N	1600g (3lb 5oz)
58	Deckvest VITO 170N	1200g (2lb 6oz)
58	Deckvest VITO 275N	1460g (3lbs 2oz)
60/63	Deckvest LITE and LITE+ 170N	860g (1lb 14.3oz)
63	Deckvest LITE+ 275N	1200g (2lb 16oz)
65	Deckvest LITE & LITE+ USCG	850g (1lb 8oz)
66	Deckvest CENTO	720g (1lb 9.4oz)
70	Deckvest NEMO	Child 580g
70	Deckvest NEMO+	Infant 640g Child 740g
89	WING	470g (1lb 0.6oz)
89	FOIL	470g (1lb 0.6oz)
78	ALTO Belt Pack & Alto USCG	376g (13.3oz)
79	Waterproof Packs	Small: 40g Medium: 60g Large: 80g
84	EXPLORER Pack Range	2 Litre: 180g 35 Litre: 920g
86	VENTURE Pack Range	27 Litre: 680g 55 Litre: 800g 100 Litre: 880g
107	DURO 170N	1015g (2lb 3.8oz)
107	DURO 275N	1305g (2lb 14oz)
108	DURO+	1650g (3lb 10.2oz)
101	DURO SOLAS	2002g (4lb 6.6oz)
105	DURO SOLAS +	2005g (4lb 6.7oz)
91	Lume-On™	14g (0.5oz)
91	Pylon™ Light	37g (1.3oz)
93	Safety Lines: DW-STR/03/C	565g (19.93oz)
93	Safety Lines: DW-STR/02E/C	367g (12.95oz)
93	Safety Lines: DW-STR/2LE/C	245g (8.64oz)
93	Safety Lines: DW-STR/3L/C	414g (14.60oz)
93	Kneepads	136g pair (4.8oz)
83	Chest Pack	83g (2.9oz)
83	Belt Pack	80g (2.8oz)
83	Side Pack (including bottle)	160g (5.6oz)
83	Tool Pack	440g (15.5oz)
95	Deck Pro	581g (1lb 4.5oz)
96	Mast Pro	445g (15.6oz)

ALTO

ONE SIZE

WAIST MEASUREMENT: 70-145cm (27.5 - 57 inches) WEIGHT: OVER 40KG

DECKVEST CENTO

ONE SIZE

CHEST MEASUREMENT: 60-90cm (23.5-35.5 inches) WEIGHT: 20-50KG For juniors aged approximately 8-15 years old

DECKVEST NEMO & NEMO+

TWO JUNIOR SIZES

INFANT IIP TO 15KG - CHEST 40-60cm CHILD 15-30KG - CHEST 45-60cm Aged approximately 2 to 8 years old

DURO

ONE SIZE

CHEST MEASUREMENT: 60-145cm (23.5-57 inches) WEIGHT: OVER 50KG

DURO SOLAS - DURO SOLAS+

ONE SIZE

CHEST MEASUREMENT: 60-175cm (23.5-69 inches) WEIGHT: OVER 43KG

DURO+

ONE SIZE

CHEST MEASUREMENT: 60-145cm (23.5-57 inches) WEIGHT: OVER 50KG

DECKVEST VITO

ONE SIZE

CHEST MEASUREMENT: 60-145cm (23.5-57 inches) WEIGHT: OVER 50KG

DECKVEST 6D

ONE SIZE

CHEST MEASUREMENT: 60-150cm (23.5-59 inches) WEIGHT: OVER 50KG

DECKVEST LITE & LITE+

ONE SIZE

CHEST MEASUREMENT: 60-145cm (23.5-57 inches) WEIGHT: OVER 50KG

117-132cm 46-52" Chest Measurement

XL

70kg+ **50N**

WING & FOIL

35N

60-70kg **45N**

97-106cm

38-41"

70kg+ **50N**

42-45"

KNEE PADS

34-42cm 131/8-161/2"

DW-KPD/1



DW-KPD/2



DW-KPD/3

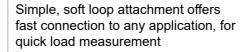






SENSE LOAD CELLS MOBILE DATA TESTING





Loads up to 20000kg (44092lbs)



LWS works with LOAD SENSE App



ZS-LOOP

FEATURES

Actual loads often vary widely from design loads

Robust design with protective bumper to prevent damage to both Load Sense and other equipment

Load-Sense range offers the abilty to quickly and easily confirm actual working loads, refine deck hardware, rope selection, sail choice and even sail trim

Ultra compact and designed to be quickly attached between any two loaded points

Data displayed and record wirelessly via free Load-Sense App IOS and Android

Custom load-limit alarms to ensure important data is not missed

Continuous real time 'Actual' and 'Peak' read out with trend graph

Peak Load displayed both during and after the session

Overall accuracy 0.5% of full scale

Rated to IP67, protected against short term immersion in water

Attachment loops available: ZS-LOOP/5 and ZS-LOOP/10



LWS with ZS Loop



Model	Description
LWS/5	Load-Sense W - Wireless Sense with wireless read out connection only, 5T maximum mobile load cell (No Display)
LWS/10	Load-Sense W - Wireless Sense with wireless read out connection only, 10T maximum mobile load cell (No Display)
LWS/20	Load-Sense W - Wireless Sense with wireless read out connection only, 10T maximum mobile load cell (No Display)
ZS-LOOP/5	5 Tonne Loop
ZS-LOOP/10	10 Tonne Loop

RIG SENSE RIG TENSION GAUGE FOR 2-5MM & 5-8MM WIRE & CABLE

Deflector Stop Fixed Adjustable deflector deflector Reaction Reaction

LOOS GAUGE

RIG-SENSE







Rig-Sense by Spinlock is a rig tension device for measuring the loads in wire and rope standing rigging used on boats. Cable tension gauges generally operate using the same principle: bend the cable between three points and measure the reactive force on one of those points:

- Mechanically with a spring
- Electronically with strain

Rig-Sense uses a mechanical principle similar to other rig gauges, but with four distinct improvements to achieve the key features

1. ADJUSTABLE CABLE DEFLECTOR

Rig-Sense uses an adjustable central deflector, same deflection for all cable sizes. So output does not vary with cable size

The other rig tension gauges have a fixed central deflector which means larger diameter cable will have larger deflection than smaller cable diameter, so output varies with cable size

2. MEASUREMENT IN KG

With the Rig-Sense scale, we've kept the scale true, so there is no need for

All cable sizes use the whole scale and work with both imperial and metric cable, fibre and even rope

3. PROFILED STAINLESS STEEL DEFLECTORS

Rig-Sense uses large radius stainless steel deflectors which follow the natural bend in cable. This cancels out differences in cable bending stiffness. Tension will measure the same for different sizes and materials

Hard material supports cable over larger area - with no indentation and consistent, repeatable output

4. COMPOSITE LEAF SPRING

Rig-Sense uses a composite leaf spring. The advantages are:

- High precision control of spring rate
- Compact shape allows slender design less likely to be damaged
- Cannot over-stretch
- Allows for calibration during assembly
- No corrosion

FEATURES

Rig Tension gauge for repeatable rig settings - aids race set up and preparation

Measure and set loads on both wire and fibres

Diameter range 2-5mm and 5-8mm

Direct linear scale with tension output

Composite calibrated leaf spring

Stainless steel contact points

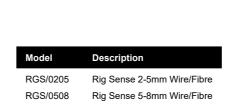
Ergonomic robust body

Compact size, durable and light

Easy one-handed operation

Storage bag included

Free Rig-Sense App(iOS and Android)









A GUIDE TO SPINLOCK RESOURCES AVAILABLE TO YOU

Our growing range requires many display options for store and exhibition. We have a new set of displays for the Protect range which offers a complete flexible system of assembly to suit the space and stock being displayed

Displays are also coupled with a wide range of posters, standup graphics and headers, and we are always happy to discuss custom options to suit your display and merchandising needs

MEDIA PORTAL

Online portal for all resources and technical support from the Spinlock team, including; images, video, social media content, point of sale, brochures, logos, training, weights and press releases - spinlock.co.uk/portal

Please share the Spinlock Marketing Portal with your network, we are happy for this great resource to be shared with dealers, stores, influencers and many more!



Online technical support from the Spinlock team - prosupport@spinlock.co.uk



Technical files including drill guides and cad files are available to download from the Cad Library - spinlock.co.uk/cadlibrary

PROTECT RETAIL GRAPHICS & POSTERS



Deckvest 6D Retail Graphic



RET-PFDW/GRAPHIC CONTROL Retail Graphic



FOIL Retail Graphic



RET-DV/GRAPHIC RET-DVL/GRAPHIC Deckvest 6D Retail Graphic ALTO BELT PACK Retail Graphic

Deckvest VITO Retail Graphic

See examples of custom headerboards, poster boards and window vinyls, as well as animated GIF, online graphics and artwork for newsletters. Many artwork files are on the Spinlock Portal

Contact Spinock for custom sizes and artwork

PRODUCT RETAIL DISPLAYS











SPINLOCK.CO.UK

NEW TOTE BAGS

Reusable bags made from surplus rolls of fabric

These tote bags are designed with sustainability in mind. By repurposing leftover materials, we ensure nothing goes to waste while creating a product that's practical

Lightweight and compact - folds up small

Strong and durable

Last forever - Replacing single-use bags

Water resistant fabric

Height: 40cm / Width: 28cm / Depth: 13cm / Handle: 70cm

Can be ordered for marketing purposes, shows, free giveaway etc





Model	Description
DW-	Black
DW-	Blue

CONTROL & PROTECT DISPLAYS & RETAIL SHELVES

POINT OF SALE UPDATE

Model Description

Additionally, with these units, customers might order product wire frames of choice:

RET-DW/FRAMEDV Deckvest 6D frame
RETDW/FRAMEDVL Deckvest LITE frame
RET-DW/FRAMEFOIL FOIL frame
RET-DW/FRAMEWING WING frame

RET-DW/FRAMECENTO Deckvest CENTO frame

RET-DW/FRAMEMPH Wire Frame Display Mast Pro Harness
RET-DW/FRAMESFL Wire Frame Display Safety Lines
RET-DW/FRAMEKNEE Wire Frame Display Kneepads
RET-DW/FRAMEVT Deckvest VITO Frame
RET-DW/FRAMEDVL+ Deckvest LITE+ Frame



£40.00

RETAIL SLAT WALL DISPLAYRET-WALLO4



RETAIL SLAT WALL WITH SHELF DIPLAY DISPLAY RET-COMBO4 £80.00



PRODUCT WIRE FRAME DISPLAYS FOR SHOP WALLS



RETAIL ACTIVE SHELF DISPLAY

(Includes PXR, XAS & XTS)
RET-SHELF14
£40.00



RETAIL ACTIVE PXR SHELF Display

RET-SHELFPXRO6 £20.00



HIGH LOAD SHELF EXTENSION

RET-SHELFHLO8 £60.00

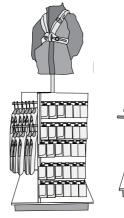
RETAIL IDEAS

Retail Gondola Display

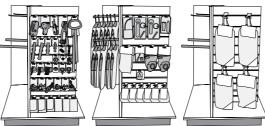
The 4 side retail gondola display unit is now available. This display enables the clear and simple display of Spinlock products from both the CONTROL and PROTECT ranges together if necessary, maximising space

The unit has a small footprint measuring 1200mm². The height of the unit measures 1300mm with the option for a removable manniquin or wire frame system to be on top creating more interest and using all available space. It works well in conjunction with the new PROTECT retail displays

Contact Spinlock to discuss requirements








ALTO RETAIL DISPLAY

RET-ALTO

Freestanding or wall mountable ALTO display with top graphic. Holds 8 packaged ALTO products on standard retail pegs. Comes with pegs. Order ALTO product separately





RETAIL WALL VERTICAL LOGOS

RFT-VIOGO

A logo graphic that hangs vertically to mark the edges of Spinlock products on retail walls or other displays





TILLER EXTENSION SAMPLE CARD

RFT-TILLER

Hanging card graphic with sample tiller tubes attached demonstrating the colour and finish of the range





CATEGORY HEADINGS GRAPHIC

RET-WALLHEADER/CONROL RET-WALLHEADER/PROTECT RET-WALLHEADER/SENSE





PORTAL: UPDATED

RETAIL DISPLAY STRIP GRAPHICS

RFT-STRIP

CONTROL PROTECT OR SENSE

A range of strip graphics that sit between standard slat wall channels, these assorted graphics lift and freshen a display. A mix of images for Control, Protect and Sense, the graphics position the Spinlock brand at retail























hello@retailplus.co.uk Log Out

RECENT UPLOADS —



The Spinlock
Portal is for the
use of the
marine trade
for information
not available
on our main

CONTROL, PROTECT and SENSE categories re-ordered and updated

ALTO Orange and Atoll Blue images on Portal with a rear shot of the usage print and 'pull to inflate' print

Deckvest 6D images in Black/Grey are on the Portal

spinlock

spinlock

PORTAL

IMAGES

VIDEOS

SOCIAL MEDIA CONTENT

DOCUMENTS

LOGOS

TRAINING

PRODUCT WEIGHTS POINT OF SALE

0

sp

KG












POS







IMAGES

SOCIAL MEDIA

Category: All

DECKVEST

DELICATE INFLOTOR



hello@retailplus.co.uk Log Out

RECENT UPLOADS



CONTROL, PROTECT and SENSE categories re-ordered and updated

ALTO Orange and Atoll Blue images on Portal with a rear shot of the usage print and 'pull to inflate' print

Deckvest 6D images in Black/Grey are on the Portal

RETAIL HANGER WITH GRAPHICS

RET-HANGER GRAPHIC CONTROL PROTECT OR SENSE

Available in packs of 6, these retail hooks also have a graphic card with product informaiton and support 6 retail hangers with 6 graphics in the product range of CONTROL and PROTECT





132



PROTECT | OPSRAGES | SPARES CONTROL! BPGRADES : SPARES SAIL-SENSE ALTO BELL PART 1200 INJECT SOME COLDUR

spinlock

IMAGES VIDEOS SOCIAL MEDIA CONTENT

DOCUMENTS

0

sp LOGOS

> TRAINING PRODUCT

WEIGHTS

POINT OF SALE

ACCESS EVERYTHING YOU NEED FROM SPINLOCK

POINT OF SALE	
BROCHURES	
LOGOS	
TRAINING	
WEIGHTS	
PRESS RELEASES	

hello@retailplus.co.uk

Log Out

RECENT UPLOADS —



The Spinlock Portal is for the use of the marine trade for information not available on our main

CONTROL, PROTECT and SENSE categories re-ordered and updated

ALTO Orange and Atoll Blue images on Portal with a rear shot of the usage print and 'pull to inflate' print


Deckvest 6D images in Black/Grey are on the Portal



















spinlock

O IMAGES VIDEOS

SOCIAL MEDIA 0 CONTENT DOCUMENTS

sp LOGOS

TRAINING

PRODUCT WEIGHTS

POINT OF SALE

VIDEOS

Select all Download Selected

Deckvest VITO: Adjusting size EAC Carbon explained Servicing XCS Clutch DURO+ features & fit Ceramic parts explained Deckvest VITO features & fit DURO SOLAS features & fit MOB1 features & fitting Deckvest 6D features & fit DURO features & fit Rig-Sense

hello@retailplus.co.uk Log Out

RECENT UPLOADS



The Spinlock Portal is for the use of the marine trade for information not available

CONTROL, PROTECT and SENSE categories re-ordered and updated

ALTO Orange and Atoll Blue images on Portal with a rear shot of the usage print and 'pull to inflate' print

Deckvest 6D images in Black/Grey are on the Portal



SPINLOCK TRAINING PROGRAMME

EMPOWERING YOUR KNOWLEDGE AND EXPERTISE

Welcome to the Spinlock Training Programme. These courses are crafted to enhance your understanding of our company and the wide variety of products we offer. Whether you're involved in sales, marketing, customer service, or work as an online influencer, by the end of the course, you'll be equipped to confidently discuss Spinlock with anyone.

IMPROVE KNOWLEDGE

MPROVE CUSTOMER SERVICE

IMPROVE CUSTOMER RETENTION

IMPROVE SALES

REVIEWS

"Absolutely a great course, nice videos and you held my attention the whole time. A great refreshment even after being Spinlock Distributor for 25 years. Well done!"

"I have been selling Spinlock for over 20 years and I enjoyed this course"

"I have a vast knowledge of the Spinlock lifejacket line and was happy to learn more about Control and Sense lines."

FLEXIBLE, ENGAGING AND ACCESSIBLE

Complete the course at your convenience from your mobile phone or computer. Each lesson is crafted into bite-sized videos, making it easy to follow, absorb, and revisit whenever you need a refresher.

EXCLUSIVE BENEFITS

Upon completing the course, you'll receive the prestigious Spinlock Ambassador certificate. This not only recognises your expertise but also unlocks exclusive benefits.

MOBILE APP

Once you have signed up and enrolled on the Spinlock Ambassador course, you can download the 'Thinkific' App to take the course from any mobile device, anywhere, anytime! Search 'Spinlock' in the Thinkific App and login.

ALL

INUILU

CONTROL & SENSE

This all-encompassing course covers our entire product range across all three categories; Control, Protect and Sense, making it ideal for dealers who represent our full line up This course is dedicated to our Protect line, featuring Deckvests, Harnesses, Safety Lines, Packs, and more. It's perfect for dealers targeting markets like water-sports and Fishing.

This course focuses on our Control products, such as Clutches, Jammers, and Organisers, and includes Load Gauges from our Sense category. It's designed to give boat manufacturers and riggers a deeper under standing of our hardware range.





Any questions email ash@spinlock.co.uk

TRAINING.SPINLOCK.CO.UK



